

2021 Membership Demographics Report

MIKE LEWIS / USA SWIMMING

Swimming Browning Bro

This report has been prepared by Member Services staff based on registration data for the 2021 membership year (September 1, 2020 through December 31, 2021). Questions about this report should be addressed to Member Services staff at USA Swimming Headquarters: 719-866-4578, membership@usaswimming.org.

February 2022

Table of Contents

What is USA Swimming
Local Swimming Committees Map
Membership History
Categories of Athlete, Club and Non-athlete Mem
Premium and Outreach Athlete Membership
Premium and Outreach Athlete Membership
News/Renews by Age Groups
Retention Rate
Outreach Membership
Athlete Members with a Disability
Ethnicity
Flex Athlete Membership
Flex Athlete Membership by LSC
News/Renews by Age Groups
Flex Members with a Disability
Ethnicity
Seasonal Athlete Membership
Season 1 Athlete Membership by LSC
Season 2 Athlete Membership by LSC
Individual Season Athlete Membership by LSC
Season 1 News/Renews by Age Groups
Season 2 News/Renews by Age Groups
Individual Season Athlete News/Renews by A
Combined Seasonal Athlete News/Renews by
(Includes Season 1, Season 2 and Individual S
Athlete Members with a Disability
Ethnicity
Single-Meet Open Water Athlete Membership
Single-Meet Open Water Athlete Membershi
News/Renews by Age Groups
Athlete Members with a Disability
Ethnicity
Year-round Club Membership
Year-round Club Membership by LSC
Count of Clubs by Number of Year-round Ath
Seasonal Club Membership
Season 1 Club Membership by LSC
Season 2 Club Membership by LSC
Non-athlete Membership
Non-athlete Membership by LSC
Coaches and Officials
Other
Ethnicity
, Allied Membership
Affiliate Membership

	· · · · · · · · · · · · · · · · · · ·
	3
	4
berships	5
	7
by LSC	8
·	10
	11
	12
~	
2	
ge Groups	
Ago Croups	22
Age Groups	
eason)	
eason)	34
eason)	34 36
eason)	34 36 38
eason)	34 36 38
eason)	34 36 38 38
p by LSC	34 36 38 38 39
p by LSC	
p by LSC	
p by LSC	34 36 38 38 39 39 40 41
p by LSC	
p by LSC	34 36 38 39 39 40 41 41 42
eason) p by LSC	34 36 38 39 40 41 41 42 43
eason) p by LSC	
eason) p by LSC	34 36 38 39 40 41 41 42 43 43
eason) p by LSC	34 36 38 39 39 40 41 41 41 42 43 43 43 43 44
eason) p by LSC	
eason) p by LSC	34 36 38 39 39 39 40 41 41 41 41 42 43 43 43 43 43 44 45 47
eason) p by LSC	34 36 38 39 39 40 41 41 41 42 43 43 43 43 43 43 43 43 43 43 43 44 45 47 49
eason) p by LSC	34 36 38 39 40 41 41 41 42 43 43 43 43 44 45 47 49 50
eason) p by LSC	



What is USA Swimming?

VISION **STATEMENT**

To inspire and enable our members to achieve excellence in the sport of swimming and in life.

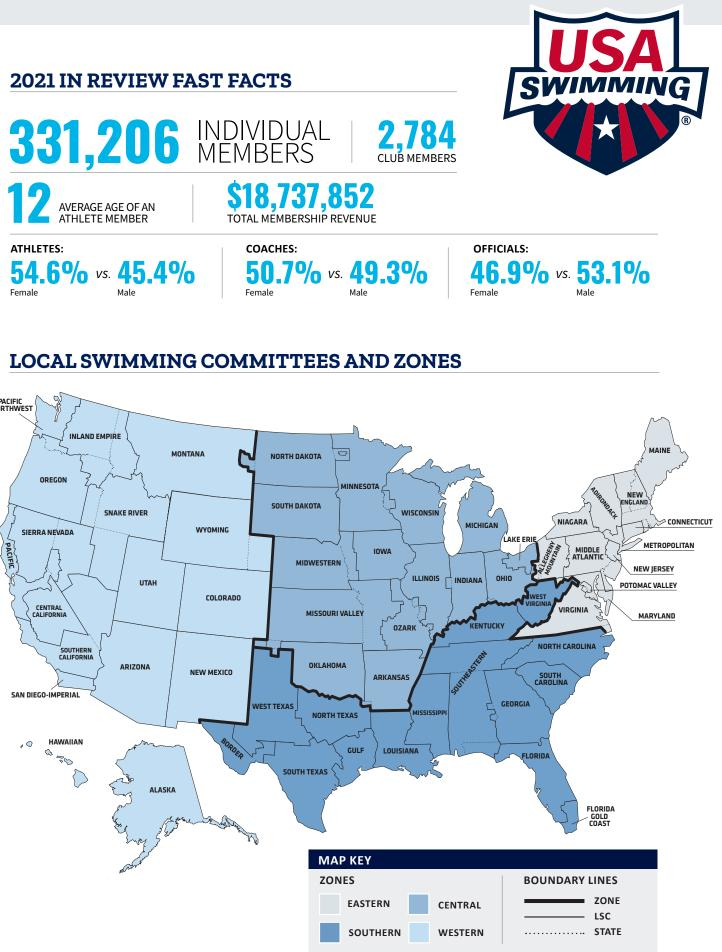
MISSION STATEMENT

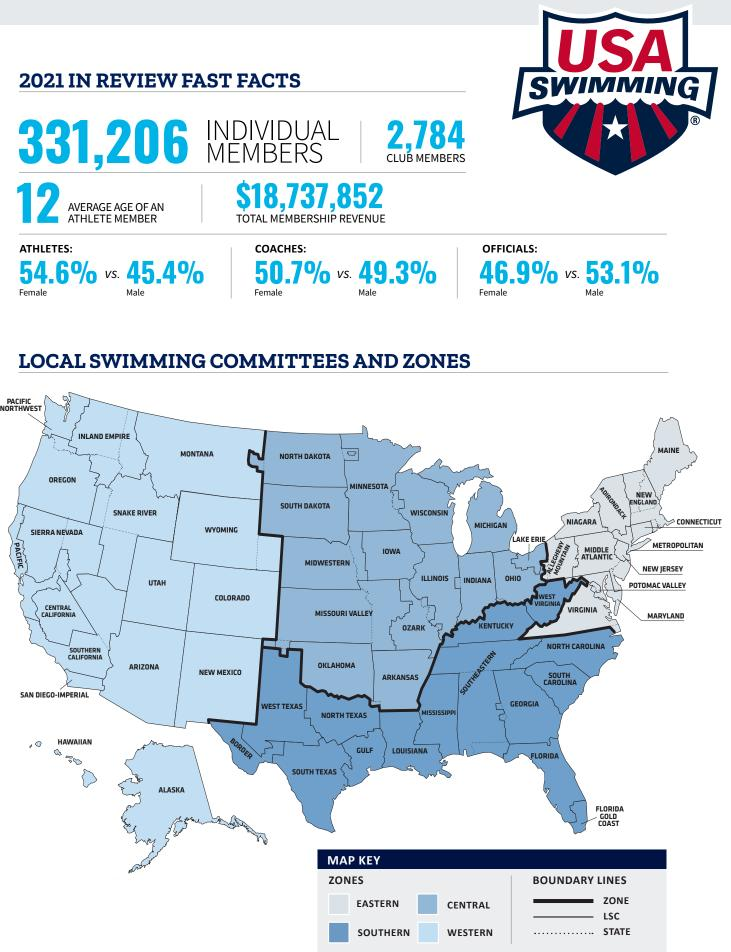
USA Swimming is the National Governing Body for the sport of swimming. We administer competitive swimming in accordance with the Olympic & Amateur Sports Act. We provide programs and services for our members, supporters, affiliates and the interested public. We value these members of the swimming community and the staff and volunteers who serve them. We are committed to excellence and the improvement of our sport. We are committed to providing a safe and positive environment for all members.

OUR END GOALS

USA Swimming exists for the growth and success of swimming in the United States. Members, volunteers and staff throughout the organization optimize available resources to ensure:

- Competitive Success at the Olympic Games and Other International Competitions
- Sustained Success for Athletes, Coaches and Clubs
- Public Engagement and Growth in Swimming Through Participation and Interest
- Recognition of USA Swimming as Best in Class NGB



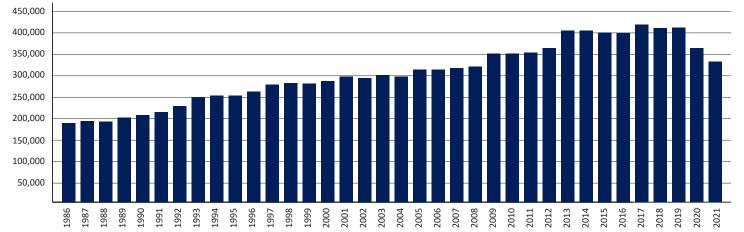


MEMBERSHIP HISTORY 1986 - 2021

YEAR	PREMIUM/ Outreach Athlete	INC/DEC	FLEX Athlete	INC/DEC	SEASONAL Athlete	INC/DEC	SINGLE-MEET Open water Athlete	INC/DEC	YEAR-ROUND Club/org	INC/DEC	SEASONAL Club	INC/ Dec	NON-ATHLETE	INC/DEC	TOTAL Individual Members	INC/ Dec
2021	238,033	-19.05%	44,255	69.30%	13,763	127.79%	27	-15.63%	2,694	-9.29%	90	45.16%	35,150	-4.57%	331,228	-0.09
2020	294,047	-10.2%	26,140	3.8%	6,042	-67.7%	32	78.8%	2,970	-2.1%	62	-44.1%	36,832	-8.5%	363,093	-11.8%
2019	327,337	-5.6%	25,183		18,728	-24.4%	151	-21.8%	3,033	0%	111	-5.9%	40,273	1.6%	411,672	0.1%
2018	346,735	-2.2%			24,759	-1.7%	193	-59.0%	3,034	0.1%	118	-7.8%	39,637	1.2%	411,324	-1.9%
2017*	354,627	5.5%			25,175	5.5%	471	44.5%	3,030	0.6%	128	-0.8%	39,154	2.0%	419,427	5.2%
2016	336,026	-0.3%			23,858	-5.8%	326	-8.4%	3,011	1.2%	129	-9.8%	38,375	2.6%	398,585	-0.4%
2015	337,084	-0.8%			25,326	-8.5%	356	12.7%	2,975	0.2%	143	13.5%	37,399	2.4%	400,165	-1.1%
2014	339,903	-0.2%			27,683	-6.3%	316	-6.2%	2,970	1.9%	126	0%	36,521	5.9%	404,423	-0.1%
2013*	340,568	13.2%			29,555	-1.7%	337	127.7%	2,915	1.1%	126	0.8%	34,480	7.7%	404,940	11.5%
2012	300,884	3.3%			30,074	-0.2%	148	-12.9%	2,884	2.8%	125	4.2%	32,013	2.8%	363,119	3.0%
2011	291,182	1.5%			30,133	-8.8%	170	-60.5%	2,805	2.0%	120	5.3%	31,154	2.0%	352,639	0.5%
2010	286,900	0.3%			33,027	-5.3%	430	68.0%	2,750	2.6%	114	4.6%	30,554	3.4%	350,911	0.0%
2009*	286,147	11.3%			34,866	3.5%	256	41.4%	2,681	-0.7%	109	-10.7%	29,557	3.9%	350,826	9.8%
2008	257,180	2.2%			33,672	-4.8%	181	-8.1%	2,701	0.3%	122	1.6%	28,447	-0.9%	319,480	1.2%
2007	251,547	0.9%			35,388	0.4%	197	109.6%	2,692	-0.7%	120	26.3%	28,695	1.0%	315,827	0.9%
2006	249,326	0.1%			35,253	-2.7%	94	32.4%	2,712	-0.4%	95	-11.2%	28,416	2.0%	313,089	-0.1%
2005*	249,182	7.3%			36,249	-2.0%	71		2,724	-0.4%	107	-6.1%	27,847	2.0%	313,349	5.6%
2004	232,361	-1.1%			36,970	-0.6%	0		2,736	-3.5%	114	7.5%	27,314	-1.2%	296,645	-1.1%
2003	235,013	3.0%			37,176	-2.1%	0		2,834	4.0%	106	-9.4%	27,652	5.1%	299,841	2.5%
2002	228,216	-1.7%			37,978	0.7%	0		2,724	-2.1%	117	2.6%	26,322	0.7%	292,516	-1.2%
2001*	232,253	4.9%			37,715	-3.8%	0		2,783	1.0%	114	-3.4%	26,151	1.6%	296,119	3.4%
2000	221,352	1.9%			39,223	5.3%	0		2,755	0.1%	118	-5.6%	25,732	-0.5%	286,307	2.1%
1999	217,325	1.5%			37,237	-8.1%	0		2,753	0.4%	125	-3.1%	25,852	-2.2%	280,414	-0.3%
1998	214,206	1.2%			40,518	2.5%	0		2,765	2.7%	129	12.2%	26,426	1.7%	281,150	1.4%
1997*	211,728	8.1%			39,525	-1.9%	0		2,692	2.8%	115	-18.4%	25,973	4.8%	277,226	6.2%
1996	195,853	2.1%			40,300	16.1%	0		2,618	0.2%	141	11.0%	24,788	0.2%	260,941	3.8%
1995	191,855	0.7%			34,703	-4.3%	0		2,612	2.2%	127	42.6%	24,740	2.6%	251,298	0.1%
1994	190,559	1.0%			36,251	5.8%	0		2,556	-0.6%	89		24,124	-0.2%	250,934	1.6%
1993*	188,647	10.1%			34,262	2.9%	0		2,571	4.8%	0		24,167	11.2%	247,076	9.1%
1992	171,346	3.5%			33,309	28.8%	0		2,453	0.7%	0		21,726	3.3%	226,381	6.5%
1991	165,622	2.3%			25,867	9.7%	0		2,435	2.4%	0		21,040	5.8%	212,529	3.5%
1990	161,885	2.0%			23,579	13.5%	0		2,379	-2.0%	0		19,885	-0.7%	205,349	2.9%
1989*	158,681	3.8%			20,768	14.9%	0		2,428	0.2%	0		20,020	2.7%	199,469	4.7%
1988	152,937	-3.8%			18,077	30.0%	0		2,422	-2.6%	0		19,468	2.6%	190,482	-0.7%
1987	159,039	-6.3%			13,905		0		2,487	-4.0%	0		18,972	11.0%	191,916	2.8%
1986	169,676				0		0		2,590		0		17,085		186,761	

* Year-round athlete membership has increased 4-12% in the post-Olympic years.

TOTAL INDIVIDUAL MEMBERS 1986 - 2021



Athlete, Club and Non-athlete Memberships

ATHLETE MEMBERSHIP

PREMIUM* ATHLETE – Premium athlete membership is for a calendar year period (January – December). New athlete mem berships processed on or after September 1 are valid through December 31 of the following year. USA Swimming's fee for registration year 2021 – \$64.00. **Formerly known as Year-Rour*

FLEX ATHLETE – Flex athlete membership is for a calendar year period (January – December). New memberships processed on or after September 1 are valid through December 31 of the following year. USA Swimming's fee for registration year 2021 - \$10.00. Flex athletes are limited to two (2) sanctioned meets (below Zone, Sectional and National levels) per registration year

OUTREACH ATHLETE – Outreach membership is a year-round athlete membership with reduced fee and is offered to underrepresented and/or economically disadvantaged youth. Membership is for a calendar year period (January – December). New memberships processed on or after September 1 are valid through December 31 of the following year. USA Swimming's fe for registration year 2021 – \$5.00.

SEASONAL ATHLETE – At the option of the Local Swimming Committee (LSC), seasonal athlete membership may be offered

CLUB MEMBERSHIP

YEAR-ROUND CLUB – Year-round club membership is for a calendar year period (January – December). New club memberships processed on or after September 1 are valid through December 31 of the following year. USA Swimming's fee for registration year 2021 – \$70.00.

NON-ATHLETE MEMBERSHIP

Non-athlete membership is for a calendar year period (January –
December). New non-athlete memberships processed on or after
September 1 are valid through December 31 of the following year.Non-athlete members are coaches, officials, board members, par-
ents and other individuals who do not swim. USA Swimming's fees
for registration year 2021 – Individual: \$64.00; Life: \$1,000.00.

- nd	for one or two periods of not more than 150 days per period (<i>Note: Athlete is only eligible for one seasonal membership per registration year</i>). The beginning and ending dates of each seasonal period is determined by the LSC.
ır	In addition, and at the option of the LSC, individual season ath- lete membership may be offered for an unspecified but continu- ous period of not more than 150 days commencing on the date of registration. (<i>Note: Athlete is only eligible for one individual</i> <i>season membership per registration year</i>).
ır.	Seasonal athletes may compete in USA Swimming competitions below the Zone Championship level. USA Swimming's fee for registration year 2021 – \$30.00.
l ee	SINGLE-MEET OPEN WATER ATHLETE – At the option of the LSC, membership may be offered for a period of three (3) days of the specific date(s) of an open water competition(s). The athlete must compete unattached. Single-meet open water athletes may compete in USA Swimming competitions below the Zone Champion-ship level. USA Swimming's fee for registration year 2021 – \$10.00.

SEASONAL CLUB – At the option of the LSC, seasonal club membership may be offered for one or two periods of not more than 150 days per period. The beginning and ending dates of each seasonal period is determined by the LSC. Seasonal clubs may compete in USA Swimming competitions below the Zone Championship level. USA Swimming's fee for registration year 2021 – \$40.00.

Premium and Outreach Athlete Membership

All Premium athletes join USA Swimming through their Local Swimming Committee (LSC), one of 59 local organizations responsible for administering USA Swimming activities in a defined geographical area. Within each LSC, a designated Registration/Membership Chair is responsible for providing athlete registration information and applications to all interested individuals.

Premium athlete membership is for a calendar year period (January- December). New athlete memberships processed on or after September 1 are valid through December 31 of the following year.

Premium athlete membership provides liability and secondary accident medical insurance coverage, plus complimentary issues of Splash, the official USA Swimming magazine.

LOCAL SWIMMING COMMITTEE (LSC)

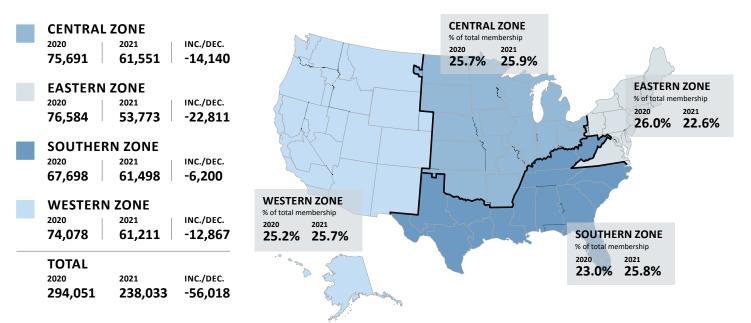
CENTRAL	EASTERN	WESTERN	SOUTHERN
AR - Arkansas	AD - Adirondack	AK - Alaska	BD - Border
IA - Iowa	AM - Allegheny Mountain	AZ - Arizona	FG - Florida Gold Coast
IL - Illinois	CT - Connecticut	CA - Southern California	FL - Florida
IN - Indiana	MA - Middle Atlantic	CC - Central California	GA - Georgia
LE - Lake Erie	MD - Maryland	CO - Colorado	GU - Gulf
MI - Michigan	ME - Maine	HI - Hawaiian	KY - Kentucky
MN - Minnesota	MR - Metropolitan	IE - Inland Empire	LA - Louisiana
MV - Missouri Valley	NE - New England	MT - Montana	MS - Mississippi
MW - Midwestern	NI - Niagara	NM - New Mexico	NC - North Carolina
ND - North Dakota	NJ - New Jersey	OR - Oregon	NT - North Texas
OH - Ohio	PV - Potomac Valley	PC - Pacific	SC - South Carolina
OK - Oklahoma	VA - Virginia	PN - Pacific Northwest	SE - Southeastern
OZ - Ozark		SI - San Diego-Imperial	ST - South Texas
SD - South Dakota		SN - Sierra Nevada	WT - West Texas
WI - Wisconsin		SR - Snake River	WV - West Virginia
		US - USA Swimming	
		UT - Utah	
		WY - Wyoming	

PREMIUM AND OUTREACH ATHLETE MEMBERSHIP 2020 VS. 2021

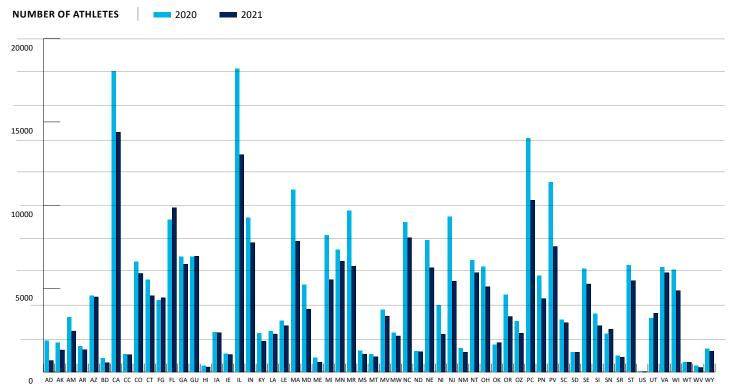
LSC CODE	LSC NAME	2020	2021	INC./DEC.
AD	ADIRONDACK	1,870	684	-1,186
AK	ALASKA	1,751	1,316	-435
AM	ALLEGHENY MOUNTAIN	3,297	2,450	-847
AR	ARKANSAS	1,540	1,333	-207
AZ	ARIZONA	4,579	4,497	-82
BD	BORDER	821	553	-268
CA	SOUTHERN CALIFORNIA	18,039	14,377	-3,662
СС	CENTRAL CALIFORNIA	1,076	1,030	-46
со	COLORADO	6,606	5,908	-698
СТ	CONNECTICUT	5,540	4,560	-980
FG	FLORIDA GOLD COAST	4,310	4,439	129
FL	FLORIDA	9,129	9,844	715
GA	GEORGIA	6,912	6,458	-454
GU	GULF	8,560	6,932	-1,628
HI	HAWAIIAN	2,483	1,872	-611
IA	IOWA	2,392	2,355	-37
IE	INLAND EMPIRE	1,108	1,045	-63
IL	ILLINOIS	18,197	13,029	-5,168
IN	INDIANA	9,243	7,755	-1,488
КҮ	KENTUCKY	2,329	1,846	-483
LA	LOUISIANA	2,437	2,272	-165
LE	LAKE ERIE	3,074	2,761	-313
MA	MIDDLE ATLANTIC	10,929	7,843	-3,086
MD	MARYLAND	5,239	3,755	-1,484
ME	MAINE	843	576	-267
MI	MICHIGAN	8,205	5,531	-2,674
MN	MINNESOTA	7,340	6,638	-702
MR	METROPOLITAN	9,660	6,337	-3,323
MS	MISSISSIPPI	1,283	1,063	-220
MT	MONTANA	1,056	901	-155
MV	MISSOURI VALLEY	3,741	3,347	-394

LSC CODE	LSC NAME	2020	2021	INC./DEC.
MW	MIDWESTERN	2,348	2,157	-191
NC	NORTH CAROLINA	8,996	8,052	-944
ND	NORTH DAKOTA	1,238	1,211	-27
NE	NEW ENGLAND	7,898	6,245	-1,653
NI	NIAGARA	4,004	2,255	-1,749
NJ	NEW JERSEY	9,301	5,446	-3,855
NM	NEW MEXICO	1,438	1,185	-253
NT	NORTH TEXAS	6,701	5,953	-748
он	оню	6,320	5,104	-1,216
ОК	OKLAHOMA	1,625	1,759	134
OR	OREGON	4,628	3,326	-1,302
OZ	OZARK	3,057	2,324	-733
PC	PACIFIC	14,019	10,290	-3,729
PN	PACIFIC NORTHWEST	5,784	4,397	-1,387
PV	POTOMAC VALLEY	11,380	7,525	-3,855
SC	SOUTH CAROLINA	3,148	2,945	-203
SD	SOUTH DAKOTA	1,194	1,170	-24
SE	SOUTHEASTERN	6,187	5,274	-913
SI	SAN DIEGO-IMPERIAL	3,486	2,764	-722
SN	SIERRA NEVADA	2,293	2,553	260
SR	SNAKE RIVER	970	882	-88
ST	SOUTH TEXAS	6,396	5,472	-924
US	USA SWIMMING	36	24	-12
UT	UTAH	3,213	3,513	300
VA	VIRGINIA	6,287	5,942	-345
WI	WISCONSIN	6,138	4,876	-1,262
WT	WEST TEXAS	597	576	-21
WV	WEST VIRGINIA	378	270	-108
WY	WYOMING	1,398	1,236	-162
TOTAL		294,047	238,033	-56,014

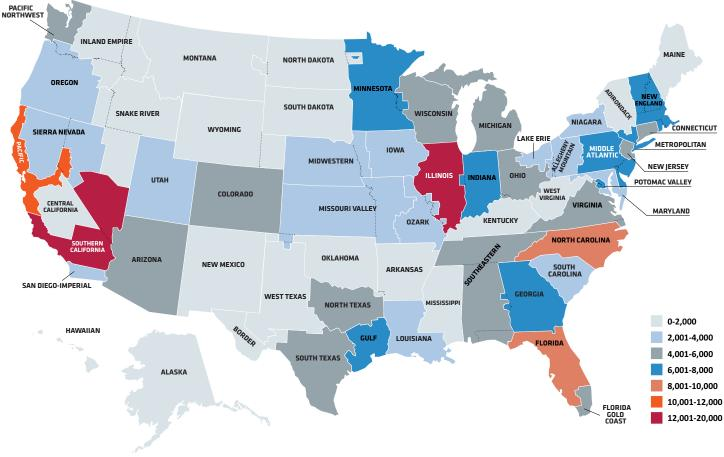
PREMIUM AND OUTREACH ATHLETE MEMBERSHIP BY ZONE 2020 VS. 2021



PREMIUM AND OUTREACH ATHLETE MEMBERSHIP 2020 VS. 2021



PREMIUM AND OUTREACH ATHLETE MEMBERSHIP 2021



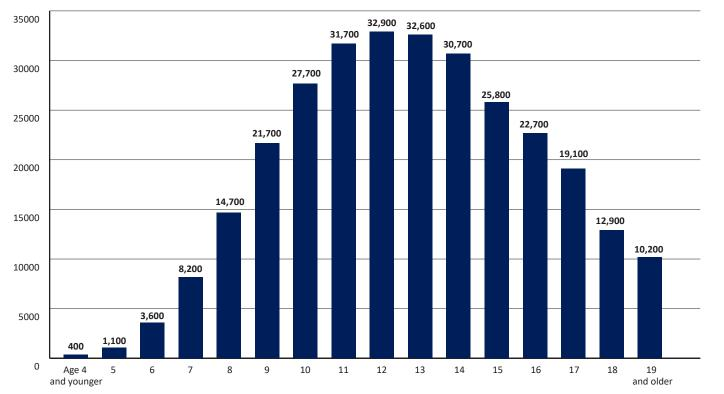
NEWS/RENEWS BY AGE GROUPS 2021 PREMIUM AND OUTREACH ATHLETE MEMBERSHIP

AGE	NEW FEMALE	RENEW FEMALE	TOTAL Female	% OF TOTAL Athletes	NEW MALE	RENEW MALE	TOTAL Male	% OF TOTAL Athletes	GRAND TOTAL	% OF TOTAL Athletes
8 & UNDER	4,363	2,262	6,625	2.8%	3,527	1,776	5,303	2.2%	11,928	2.2%
9	3,266	4,055	7,321	3.1%	2,666	3,389	6,055	2.5%	13,376	2.5%
10	3,632	7,073	10,705	4.5%	2,919	5,744	8,663	3.6%	19,368	3.6%
11	3,681	9,602	13,283	5.6%	2,852	7,817	10,669	4.5%	23,952	4.5%
12	3,176	11,860	15,036	6.3%	2,418	9,139	11,557	4.9%	26,593	4.9%
13	2,441	12,959	15,400	6.5%	1,932	9,901	11,833	5.0%	27,233	5.0%
14	1,790	13,373	15,163	6.4%	1,599	10,306	11,905	5.0%	27,068	5.0%
15	1,199	12,128	13,327	5.6%	1,096	9,422	10,518	4.4%	23,845	4.4%
16	791	10,452	11,243	4.7%	895	8,511	9,406	4.0%	20,649	4.0%
17	541	9,084	9,625	4.0%	630	7,832	8,462	3.6%	18,087	3.6%
18	249	6,568	6,817	2.9%	361	6,333	6,694	2.8%	13,511	2.8%
19 & OVER	240	5,549	5,789	2.4%	263	6,371	6,634	2.8%	12,423	2.8%
TOTAL	25,369	104,965	130,334	54.8%	21,158	86,541	107,699	45.2%	238,033	

New membership is defined as someone who has not been registered since 1994. Renewed membership is defined as someone who prior to registering for 2020 had been registered as any membership type in any year since 1994. Ages are calculated as of December 31, 2021. The average age of a year-round athlete is 12.

2021 ATHLETE MEMBERSHIP AGE DISTRIBUTION

NUMBER OF ATHLETES



2021 PREMIUM AND OUTREACH ATHLETE MEMBERSHIP RETENTION RATE

AGE	% OF RETAINED FEMALE ATHLETES	% OF RETAINED MALE ATHLETES	% OF RETAINED TOTAL ATHLETES
8 & UNDER	1.7%	1.6%	1.7%
9	3.1%	3.2%	3.1%
10	5.4%	5.3%	5.4%
11	7.4%	7.3%	7.3%
12	9.1%	8.5%	8.8%
13	10.0%	9.2%	9.6%
14	10.3%	9.6%	9.9%
15	9.3%	8.7%	9.1%
16	8.0%	7.9%	8.0%
17	7.0%	7.3%	7.1%
18	5.0%	5.9%	5.4%
19 & OVER	4.3%	5.9%	5.0%
TOTAL	81%	80.4%	80%

2020 VS. 2021 PREMIUM AND OUTREACH ATHLETE MEMBERSHIP

AGE	2020 Female	2021 Female	INC./DEC.	2020 Male	2021 Male	INC./DEC.	2020 Total F/M	2021 Total F/M	INC./DEC.
8 & UNDER	10,287	6,610	-3,677	8,540	5,283	-3,257	18,827	11,893	-6,934
9	11,202	7,336	-3,866	9,221	6,075	-3,146	20,423	13,411	-7,012
10	15,397	10,705	-4,692	12,479	8,663	-3,816	27,876	19,368	-8,508
11	18,325	13,283	-5,042	14,682	10,669	-4,013	33,007	23,952	-9,055
12	19,727	14,991	-4,736	15,925	11,524	-4,401	35,652	26,515	-9,137
13	19,550	15,445	-4,105	15,662	11,866	-3,796	35,212	27,311	-7,901
14	18,101	15,163	-2,938	14,556	11,905	-2,651	32,657	27,068	-5,589
15	14,606	13,327	-1,279	11,953	10,518	-1,435	26,559	23,845	-2,714
16	12,222	11,229	-993	10,262	9,389	-873	22,484	20,618	-1,866
17	9,559	9,639	80	8,883	8,479	-404	18,442	18,118	-324
18	6,771	6,817	46	6,903	6,694	-209	13,674	13,511	-163
19 & OVER	4,026	5,789	1,763	5,208	6,634	1,426	9,234	12,423	3,189
TOTAL	159,773	130,334	-29,439	134,274	107,699	-26,575	294,047	238,033	-56,014

10 | USA SWIMMING 2021 MEMBERSHIP DEMOGRAPHICS REPORT

Number of Premium and Outreach athletes that have been registered for 5 or more consecutive years: **86,748**

Number of Premium and Outreach athletes that have been registered for 10 or more consecutive years: 14,428


OUTREACH ATHLETE MEMBERSHIP

In 2021, there were 4,733 Outreach members (which are included in the Premium athlete membership totals on pages 8 and 9). Outreach membership offers qualified individuals the opportunity to become a USA Swimming year-round athlete member at a reduced fee. The national fee for outreach membership is \$5.00 and the Local Swimming Committee has the option to set a local fee that may not exceed \$2.00. The goal is to provide opportu-

nities in swimming to under-represented and/or economically disadvantaged youth in the United States. Each Local Swimming Committee determines how they will qualify athletes for outreach membership. They may use but are not limited to national guidelines based on Federal Food Stamps, Free School Lunch and/ or Federal Poverty Guidelines.

OUTREACH ATHLETE MEMBERSHIP 2020 VS. 2021

LSC CODE	LSC NAME	2020	2021	INC./DEC.	LSC CODE	LSC NAME	2020	2021	INC./DEC.
AD	ADIRONDACK	27	4	-23	MV	MISSOURI VALLEY	77	116	39
AK	ALASKA	120	38	-82	MW	MIDWESTERN	56	41	-15
AM	ALLEGHENY MOUNTAIN	51	19	-32	NC	NORTH CAROLINA	122	91	-31
AR	ARKANSAS	36	18	-18	ND	NORTH DAKOTA	7	7	0
AZ	ARIZONA	38	26	-12	NE	NEW ENGLAND	88	51	-37
BD	BORDER	0	0	0	NI	NIAGARA	252	239	-13
CA	SOUTHERN CALIFORNIA	976	453	-523	NJ	NEW JERSEY	267	96	-171
СС	CENTRAL CALIFORNIA	11	6	-5	NM	NEW MEXICO	90	77	-13
со	COLORADO	52	54	2	NT	NORTH TEXAS	35	34	-1
СТ	CONNECTICUT	24	18	-6	ОН	ОНІО	49	47	-2
FG	FLORIDA GOLD COAST	0	3	3	ОК	OKLAHOMA	57	29	-28
FL	FLORIDA	194	210	16	OR	OREGON	189	152	-37
GA	GEORGIA	45	30	-15	ΟZ	OZARK	25	20	-5
GU	GULF	193	57	-136	РС	PACIFIC	220	138	-82
ні	HAWAIIAN	129	56	-73	PN	PACIFIC NORTHWEST	158	75	-83
IA	IOWA	35	57	22	PV	POTOMAC VALLEY	22	3	-19
IE	INLAND EMPIRE	33	20	-13	SC	SOUTH CAROLINA	32	6	-26
IL	ILLINOIS	2,752	856	-1,896	SD	SOUTH DAKOTA	4	2	-2
IN	INDIANA	402	348	-54	SE	SOUTHEASTERN	103	81	-22
КҮ	KENTUCKY	180	92	-88	SI	SAN DIEGO-IMPERIAL	116	61	-55
LA	LOUISIANA	10	2	-8	SN	SIERRA NEVADA	54	154	100
LE	LAKE ERIE	99	46	-53	SR	SNAKE RIVER	22	29	7
MA	MIDDLE ATLANTIC	26	13	-13	ST	SOUTH TEXAS	94	80	-14
MD	MARYLAND	47	16	-31	UT	UTAH	131	139	8
ME	MAINE	18	4	-14	VA	VIRGINIA	66	88	22
MI	MICHIGAN	193	91	-102	WI	WISCONSIN	72	58	-14
MN	MINNESOTA	43	30	-13	WТ	WEST TEXAS	0	0	0
MR	METROPOLITAN	216	96	-120	WV	WEST VIRGINIA	1	0	-1
MS	MISSISSIPPI	1	0	-1	WY	WYOMING	75	110	35
MT	MONTANA	71	46	-25	TOTAL		8,506	4,733	-3,773



2021 PREMIUM AND OUTREACH ATHLETE MEMBERS WITH A DISABILITY

Athletes are asked, but not mandated, to provide disability information on the registration form.

		BLIN Visually		DEA Hard of			SICAL Bility		NITIVE Bility	NO. OF
LSC CODE	LSC NAME	FEMALE	MALE	FEMALE	MALE	FEMALE	MALE	FEMALE	MALE	ATHLETES
AD	ADIRONDACK	1	0	2	2	1	0	2	6	13
AK	ALASKA	4	3	7	2	2	1	6	5	29
AM	ALLEGHENY MOUNTAIN	4	4	6	3	2	1	5	18	42
AR	ARKANSAS	3	0	7	0	4	3	6	1	22
AZ	ARIZONA	2	10	3	4	5	7	6	12	47
BD	BORDER	0	1	0	0	2	1	0	1	5
CA	SOUTHERN CALIFORNIA	12	10	16	8	20	15	14	49	135
сс	CENTRAL CALIFORNIA	3	4	4	1	1	3	2	4	21
со	COLORADO	9	8	16	4	12	17	9	21	93
СТ	CONNECTICUT	6	5	5	2	3	3	9	11	44
FG	FLORIDA GOLD COAST	2	4	4	2	5	6	6	8	35
FL	FLORIDA	14	5	11	14	17	7	18	46	128
GA	GEORGIA	9	10	6	5	9	9	13	28	84
GU	GULF	16	8	8	8	9	2	10	17	77
ні	HAWAIIAN	3	1	4	0	4	1	2	7	22
IA	IOWA	2	6	3	3	4	4	5	7	34
IE	INLAND EMPIRE	1	2	2	1	4	0	4	7	20
IL	ILLINOIS	12	7	13	10	18	6	17	34	114
IN	INDIANA	18	21	12	12	13	17	13	50	148
КҮ	KENTUCKY	3	2	0	2	4	4	0	6	21
LA	LOUISIANA	0	1	4	3	0	2	11	15	36
LE	LAKE ERIE	5	5	7	6	9	5	12	15	60
MA	MIDDLE ATLANTIC	14	10	14	9	11	12	9	20	94
MD	MARYLAND	4	6	7	2	8	4	8	13	49
ME	MAINE	0	0	2	2	2	2	2	1	11
MI	MICHIGAN	3	3	8	2	9	7	5	18	51
MN	MINNESOTA	7	4	10	4	11	2	18	23	78
MR	METROPOLITAN	5	3	5	4	11	13	6	23	69
MS	MISSISSIPPI	1	1	3	2	2	1	4	4	17
MT	MONTANA	0	0	1	1	0	1	4	6	13

2021 PREMIUM AND OUTREACH ATHLETE MEMBERS WITH A DISABILITY

Athletes are asked, but not mandated, to provide disability information on the registration form.

			D OR	DEA			SICAL		IITIVE	
		VISUALLY		HARD OF	HEARING	DISAI	BILITY	DISA	BILITY	NO. OF Athletes
LSC CODE	LSC NAME	FEMALE	MALE	FEMALE	MALE	FEMALE	MALE	FEMALE	MALE	42
MV	MISSOURI VALLEY	5	5	5	1	7	6	7	10	43
MW	MIDWESTERN	8	0	3	2	2	1	3	11	30
NC	NORTH CAROLINA	12	11	16	12	7	6	10	13	84
ND	NORTH DAKOTA	4	2	2	2	3	3	9	7	32
NE	NEW ENGLAND	7	6	16	5	6	5	13	25	79
NI	NIAGARA	3	1	7	1	5	1	6	14	38
NJ	NEW JERSEY	7	4	3	3	4	3	3	12	37
NM	NEW MEXICO	6	2	3	1	1	2	4	10	29
NT	NORTH TEXAS	8	5	7	11	10	10	11	28	87
ОН	оню	9	11	8	8	9	10	8	20	81
ОК	OKLAHOMA	6	1	7	6	3	1	3	10	36
OR	OREGON	3	5	5	5	4	5	10	9	45
OZ	OZARK	0	5	5	2	2	1	5	3	22
PC	PACIFIC	10	7	6	10	5	8	9	31	84
PN	PACIFIC NORTHWEST	7	3	7	3	9	3	15	20	66
PV	POTOMAC VALLEY	8	7	11	7	6	7	9	13	65
SC	SOUTH CAROLINA	8	2	4	6	4	2	10	12	46
SD	SOUTH DAKOTA	1	2	2	1	4	1	2	4	17
SE	SOUTHEASTERN	7	8	5	9	12	11	18	32	94
SI	SAN DIEGO-IMPERIAL	7	2	6	3	5	4	5	14	45
SN	SIERRA NEVADA	10	4	3	4	1	4	4	7	35
SR	SNAKE RIVER	2	1	3	3	1	1	2	3	16
ST	SOUTH TEXAS	7	16	10	15	14	10	15	31	110
UT	UTAH	9	5	2	5	8	3	4	20	50
VA	VIRGINIA	12	13	4	8	8	4	10	21	77
WI	WISCONSIN	4	9	8	5	7	9	12	19	70
wт	WEST TEXAS	1	1	0	0	1	0	2	3	8
WV	WEST VIRGINIA	0	0	0	1	1	0	1	2	3
WY	WYOMING	3	2	3	0	0	2	4	3	17
TOTAL		337	284	351	257	351	279	440	883	3,058

2021 PREMIUM AND OUTREACH ATHLETE MEMBERSHIP — ETHNICITY

Athletes are asked, but not mandated, to provide ethnicity information on the registration form.

		AFRI Amer Or B		AMERICA An Alaska	ID	ASI	AN	HISPA Lat	NIC OR 'INO	NATIVE H And o Pacific	THER	wн	ITE	OTH	HER	MD	KED	NO RES	SPONSE
LSC CODE	LSC NAME	FEMALE	MALE	FEMALE	MALE	FEMALE	MALE	FEMALE	MALE	FEMALE	MALE	FEMALE	MALE	FEMALE	MALE	FEMALE	MALE	FEMALE	MALE
AD	ADIRONDACK	1	2	0	0	32	39	7	1	0	0	255	165	4	3	18	10	85	62
AK	ALASKA	1	4	29	21	11	7	3	0	0	0	313	266	2	2	81	48	281	247
AM	ALLEGHENY MOUNTAIN	10	9	0	0	40	57	7	7	1	0	928	631	11	12	47	50	358	282
AR	ARKANSAS	15	8	3	1	30	46	29	13	1	0	497	444	2	5	55	37	70	77
AZ	ARIZONA	18	21	7	1	66	92	98	99	1	3	1,337	925	22	14	239	196	777	581
BD	BORDER	3	6	0	0	3	6	119	129	0	0	41	36	0	4	32	33	74	67
CA	SOUTHERN CALIFORNIA	62	44	11	9	1,144	1,554	490	408	33	32	2,151	1,684	85	105	895	714	2,486	2,470
СС	CENTRAL CALI- FORNIA	10	4	1	0	33	26	52	45	5	1	209	145	8	10	75	54	184	168
СО	COLORADO	25	6	4	0	118	85	70	55	4	0	2,021	1,289	20	17	281	196	1,028	689
СТ	CONNECTICUT	23	14	1	0	123	139	53	53	0	4	1,139	800	18	12	135	96	1,126	824
FG	FLORIDA GOLD COAST	49	42	0	1	32	53	309	468	4	1	518	528	31	53	163	191	962	1,034
FL	FLORIDA	68	64	4	6	155	177	220	234	4	6	2,445	1,954	35	31	403	375	1,939	1,724
GA	GEORGIA	160	149	2	1	154	245	101	78	3	1	1,833	1,421	24	26	213	191	975	881
GU	GULF	86	67	3	5	309	384	240	262	1	2	1,571	1,210	36	33	360	297	1,058	1,008
ні	HAWAIIAN	3	1	1	1	169	168	11	7	49	32	241	195	19	21	274	210	259	211
IA	IOWA	12	4	2	0	38	42	9	13	1	0	1,029	722	1	3	62	51	199	167
IE	INLAND EM- PIRE	3	2	2	1	19	24	15	16	0	0	360	254	2	6	44	38	149	110
IL	ILLINOIS	117	98	6	5	456	621	270	221	7	2	3,922	3,094	121	99	463	369	4,308	4,019
Illi-	93	71	2	5	352	448	202	145	7	2	3,540	2,660	64	58	443	346	2,476	2,115	756
IN	INDIANA	60	45	2	0	124	137	94	110	0	0	3,091	2,314	25	24	263	237	676	553
КҮ	KENTUCKY	12	4	0	0	27	26	10	9	1	0	627	509	4	4	27	29	290	267
LA	LOUISIANA	38	39	2	1	27	37	16	24	0	0	637	552	1	11	42	37	407	401
LE	LAKE ERIE	27	18	0	0	39	64	26	15	1	1	986	728	15	7	104	69	359	302
MA	MIDDLE AT-	78	54	2	1	183	288	56	51	5	6	2,583	2,187	59	58	249	205	943	835
MD	MARYLAND	102	91	2	0	130	166	30	30	1	0	1,182	998	16	13	161	151	357	325
ME	MAINE	2	4	0	3	7	8	3	2	0	0	272	170	0	2	21	19	41	22
MI	MICHIGAN	61	34	2	5	120	177	44	31	1	0	1,951	1,342	16	13	180	124	817	613
MN	MINNESOTA	25	9	6	0	121	108	40	26	2	0	2,247	1,253	10	13	146	94	1,559	979
MR	METROPOLI-	61	52	1	4	291	353	165	123	2	1	1,324	1,184	58	80	305	249	1,126	958
MS	MISSISSIPPI	18	23	0	0	30	24	4	5	1	0	360	342	0	4	23	27	102	100
MT	MONTANA	1	1	10	4	4	5	4	2	0	1	303	178	2	1	18	18	213	136
MV	MISSOURI	9	10	5	4	57	77	48	39	4	0	1,086	801	9	8	83	80	577	450
MW	MIDWESTERN	7	4	3	1	30	30	25	19	0	0	790	638	6	2	66	34	277	225

2021 PREMIUM AND OUTREACH ATHLETE MEMBERSHIP — ETHNICITY

		AMER	ICAN Rican Lack	AMERICA Am Alaska	ID	AS	AN		NIC OR 'INO	NATIVE H And C Pacific	THER	WF	IITE	OTI	HER	MI)	(ED	NO RES	SPONSE
LSC CODE	LSC NAME	FEMALE	MALE	FEMALE	MALE	FEMALE	MALE	FEMALE	MALE	FEMALE	MALE	FEMALE	MALE	FEMALE	MALE	FEMALE	MALE	FEMALE	MALE
NC	NORTH CARO- LINA	90	74	5	3	147	183	63	59	1	3	2,404	1,758	16	18	205	177	1,508	1,339
ND	NORTH DA- KOTA	2	1	4	2	6	6	4	2	0	0	568	312	2	1	32	12	153	104
NE	NEW ENGLAND	52	40	1	3	329	389	69	41	0	1	2,027	1,319	62	46	197	172	912	585
NI	NIAGARA	89	77	1	2	37	38	20	19	0	0	896	658	13	11	69	41	156	128
NJ	NEW JERSEY	25	19	0	0	348	394	82	86	0	2	913	717	214	185	149	108	1,145	1,059
NM	NEW MEXICO	4	2	7	4	35	31	96	63	1	0	277	215	9	1	115	90	119	116
NT	NORTH TEXAS	68	49	6	5	436	586	122	122	4	4	1,262	1,171	43	33	243	226	846	727
ОН	оніо	32	16	0	3	84	110	34	29	2	3	1,842	1,432	13	17	174	128	652	533
ок	OKLAHOMA	10	5	23	27	49	53	22	29	1	0	495	432	4	12	115	84	195	201
OR	OREGON	9	10	9	4	122	142	39	32	2	2	1,009	679	11	14	187	125	482	448
oz	OZARK	17	14	0	0	66	88	25	12	1	0	968	634	2	3	73	68	187	166
PC	PACIFIC	31	21	8	6	842	1,034	157	119	13	13	1,562	1,199	67	55	561	469	2,166	1,967
PN	PACIFIC NORTHWEST	20	9	4	3	405	508	29	23	3	3	1,154	871	22	27	314	231	397	374
PV	POTOMAC VALLEY	121	100	4	6	381	477	125	91	3	0	1,823	1,512	278	244	390	312	869	789
sc	SOUTH CARO- LINA	30	33	2	0	24	29	23	30	1	0	1,088	822	12	5	89	60	386	312
SD	SOUTH DAKOTA	0	0	1	3	4	3	2	5	0	0	344	259	1	1	35	18	291	203
SE	SOUTHEASTERN	60	60	5	3	89	94	32	28	1	1	1,616	1,299	22	20	135	119	872	818
SI	SAN DIEGO- IMPERIAL	4	4	1	0	126	136	83	61	4	8	604	489	17	9	232	188	431	367
SN	SIERRA NE- VADA	5	3	6	4	76	114	34	37	6	4	478	367	6	7	207	122	586	491
SR	SNAKE RIVER	1	2	0	0	11	10	20	13	0	0	379	278	4	1	39	45	46	33
ST	SOUTH TEXAS	18	27	2	5	234	315	245	259	6	4	1,575	1,347	24	25	401	382	323	280
US	USA SWIMMING	0	0	0	0	1	2	0	0	0	0	7	4	0	0	1	3	3	3
UT	UTAH	4	5	5	2	41	47	51	60	11	5	1,093	1,054	6	7	102	106	462	452
VA	VIRGINIA	56	42	2	3	108	96	54	49	5	3	1,865	1,425	23	23	238	172	949	829
wı	WISCONSIN	7	9	3	4	70	66	38	22	3	0	2,134	1,201	13	9	182	115	620	380
WT	WEST TEXAS	4	5	1	0	7	11	15	18	0	1	122	100	0	1	20	17	135	119
wv	WEST VIRGINIA	2	1	0	0	9	2	0	0	0	0	100	61	0	1	1	0	54	39
WY	WYOMING	2	0	1	1	4	4	11	10	1	0	440	371	1	1	31	23	193	142
	TOTAL	1,906	1,534	208	168	8,109	10,060	4,095	3,838	201	150	66,912	50,511	1,490	1,432	10,045	8,119	37,368	31,887
A	% OF TOTAL YEAR-ROUND THLETES (238,033)	.8%	.6%	.1%	.1%	3.4%	4.2%	1.7%	1.6%	.1%	.1%	28.1%	21.2%	.6%	.6%	4.2%	3.4%	15.7%	13.4%

NOTE: 29.1% of athletes did not respond to the ethnicity question on their registration form. Response to this question is not mandatory.

Athletes are asked, but not mandated, to provide ethnicity information on the registration form.

Flex Athlete Membership


All Flex athletes join USA Swimming through their Local Swimming Committee (LSC), one of 59 local organizations responsible for administering USA Swimming activities in a defined geographical area. Within each LSC, a designated Registration/ Membership Chair is responsible for providing athlete registration information and applications to all interested individuals.

Flex athlete membership is for a calendar year period (January- December). New athlete memberships processed on or after September 1 are valid through December 31 of the following year. Flex membership is option for all LSCs and clubs; they are not required to offer it.

Flex athlete membership provides liability and secondary accident medical insurance coverage.

NEWS/RENEWS – 2021 FLEX ATHLETE MEMBERSHIP

LSC CODE	LSC NAME	NEW FLEX	RENEW FLEX	TOTAL FLEX	NEW UPGRADES	RENEW UPGRADES	TOTAL UPGRADES
AD	ADIRONDACK	71	88	159	24	168	192
AK	ALASKA	327	232	559	43	102	145
AM	ALLEGHENY MOUNTAIN	245	314	559	26	246	272
AR	ARKANSAS	117	79	196	13	34	47
AZ	ARIZONA	826	386	1,212	138	108	246
BD	BORDER	626	202	828	23	207	230
CA	SOUTHERN CALIFORNIA	2,394	1,725	4,119	149	621	770
сс	CENTRAL CALIFORNIA	196	122	318	40	42	82
со	COLORADO	599	505	1,104	52	148	200
СТ	CONNECTICUT	162	122	284	51	197	248
FG	FLORIDA GOLD COAST	464	75	539	71	15	86
FL	FLORIDA	1,720	1,148	2,868	242	449	691
GA	GEORGIA	463	290	753	66	113	179
GU	GULF	1,285	826	2,111	128	232	360
ні	HAWAIIAN	259	182	441	8	93	101
IA	IOWA	517	200	717	89	74	163
IE	INLAND EMPIRE	152	116	268	11	34	45
IL	ILLINOIS	158	312	470	15	131	146
IN	INDIANA	916	760	1,676	221	653	874
КҮ	KENTUCKY	110	127	237	26	40	66
LA	LOUISIANA	438	232	670	21	78	99
LE	LAKE ERIE	169	215	384	22	25	47
MA	MIDDLE ATLANTIC	360	560	920	28	43	71
MD	MARYLAND	253	377	630	12	88	100
ME	MAINE	46	105	151	8	37	45
MI	MICHIGAN	51	26	77	11	5	16
MN	MINNESOTA	265	319	584	80	216	296
MR	METROPOLITAN	255	397	652	31	398	429
MT	MONTANA	96	139	235	11	107	118

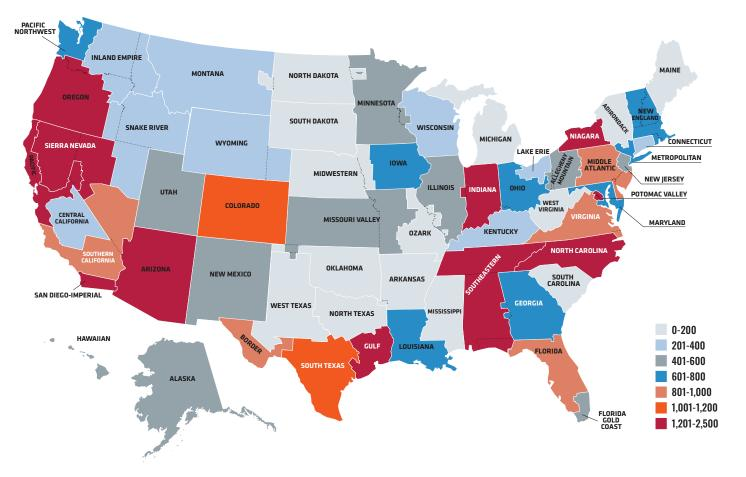


LSC CODE	LSC NAME	NEW FLEX	RENEW FLEX	TOTAL FLEX	NEW UPGRADES	RENEW UPGRADES	TOTAL UPGRADES
MV	MISSOURI VALLEY	244	237	481	25	81	106
MW	MIDWESTERN	75	107	182	20	12	32
NC	NORTH CAROLINA	843	746	1,589	190	295	485
ND	NORTH DAKOTA	88	57	145	7	13	20
NE	NEW ENGLAND	270	343	613	86	68	154
NI	NIAGARA	465	836	1,301	66	239	305
NJ	NEW JERSEY	70	453	523	0	36	36
NM	NEW MEXICO	298	224	522	6	21	27
NT	NORTH TEXAS	-1	0	-1	0	0	0
ОН	ОНІО	363	364	727	58	106	164
ок	OKLAHOMA	20	4	24	3	2	5
OR	OREGON	566	680	1,246	23	120	143
OZ	OZARK	45	63	108	3	9	12
PC	PACIFIC	1,108	1,186	2,294	11	109	120
PN	PACIFIC NORTHWEST	304	414	718	7	53	60
PV	POTOMAC VALLEY	560	1,064	1,624	79	378	457
SC	SOUTH CAROLINA	154	39	193	16	28	44
SD	SOUTH DAKOTA	4	4	8	0	0	0
SE	SOUTHEASTERN	643	639	1,282	79	354	433
SI	SAN DIEGO-IMPERIAL	1,000	453	1,453	78	67	145
SN	SIERRA NEVADA	1,246	930	2,176	134	304	438
SR	SNAKE RIVER	218	157	375	14	40	54
ST	SOUTH TEXAS	603	448	1,051	67	85	152
UT	UTAH	285	172	457	39	18	57
VA	VIRGINIA	587	272	859	220	114	334
WI	WISCONSIN	0	-2	-2	0	0	0
WТ	WEST TEXAS	204	69	273	18	4	22
WV	WEST VIRGINIA	37	29	66	6	28	34
WY	WYOMING	99	148	247	10	43	53
TOTAL	·	23,938	20,317	44,255	2,925	7,331	10,256

Upgrades are when a new or renewed athlete upgrades from Flex to Premium in the same registration period (September – December of the following year).

NEWS/RENEWS – 2021 FLEX ATHLETE MEMBERSHIP

2021 FLEX MEMBERSHIP BY LSC



NEWS/RENEWS BY AGE GROUPS – 2021 FLEX ATHLETE MEMBERSHIP

AGE	NEW Female	RENEW Female	TOTAL Female	% OF TOTAL Athletes	NEW MALE	RENEW MALE	TOTAL Male	% OF TOTAL Athletes	GRAND TOTAL	% OF TOTAL Athletes
8 & UNDER	3,666	704	4,370	9.9%	3,175	583	3,758	8.5%	8,128	18.4%
9	1,783	756	2,539	5.7%	1,516	691	2,207	5.0%	4,746	10.7%
10	1,752	1,050	2,802	6.3%	1,400	845	2,245	5.1%	5,047	11.4%
11	1,540	1,187	2,727	6.2%	1,371	1,011	2,382	5.4%	5,109	11.5%
12	1,258	1,370	2,628	5.9%	1,105	1,226	2,331	5.3%	4,959	11.2%
13	875	1,267	2,142	4.8%	897	1,136	2,033	4.6%	4,175	9.4%
14	680	1,231	1,911	4.3%	662	1,003	1,665	3.8%	3,576	8.1%
15	442	1,020	1,462	3.3%	429	891	1,320	3.0%	2,782	6.3%
16	329	933	1,262	2.9%	308	681	989	2.2%	2,251	5.1%
17	214	715	929	2.1%	223	645	868	2.0%	1,797	4.1%
18	100	524	624	1.4%	137	447	584	1.3%	1,208	2.7%
19 & OVER	29	220	249	0.6%	47	181	228	0.5%	477	1.1%
TOTAL	12,668	10,977	23,645	53.4%	11,270	9,340	20,610	46.6%	44,255	

New membership is defined as someone who has not been registered since 1994. Renewed membership is defined as someone who prior to registering for 2021 had been registered as any membership type in any year since 1994. Ages are calculated as of December 31, 2021. The average age of a flex athlete is 11.7.

2021 FLEX ATHLETE MEMBERS WHO WERE PREMIUM, OUTREACH OR SEASONAL IN 2019

LSC Code	LSC NAME	FLEX	OUTREACH	PREMIUM	SEASONAL	TOTAL
AD	ADIRONDACK	9		70		79
AK	ALASKA	88	5	101		194
AM	ALLEGHENY MOUNTAIN	86		178	3	267
AR	ARKANSAS	23		27	2	52
AZ	ARIZONA	100	8	150	5	263
BD	BORDER	25		89		114
CA	SOUTHERN CALIFORNIA	476	46	762		1,284
СС	CENTRAL CALIFORNIA	42		41		83
со	COLORADO	105	1	245		351
FG	FLORIDA GOLD COAST	16		80		96
FL	FLORIDA	25		19		44
GA	GEORGIA	209	1	347	34	591
GU	GULF	90	1	129	4	224
н	HAWAIIAN	255	4	297	9	565
IA	IOWA	43		89	1	133
IE	INLAND EMPIRE	55		45	11	111
IL	ILLINOIS	40		56		96
IN	INDIANA	45	10	213		268
КҮ	KENTUCKY	198	22	357	1	578
LA	LOUISIANA	32	2	64		98
LE	LAKE ERIE	82		79		161
MA	MIDDLE ATLANTIC	90		53	1	144
MD	MARYLAND	162	1	326		489
ME	MAINE	23	3	349	1	376
MR	METROPOLITAN	9		63	13	85
MT	MONTANA			25		25
MV	MISSOURI VALLEY	87		73	1	161
MW	MIDWESTERN	36	3	21		60
NC	NORTH CAROLINA	254	1	328	1	584
ND	NORTH DAKOTA	15		22		37
NE	NEW ENGLAND	47		256		303
NI	NIAGARA	164	7	543		714
OK	OKLAHOMA	60		384		444
OR	OREGON	64		112		176
OZ	OZARK			1		1
PN	PACIFIC NORTHWEST	45	1	214	3	263
PV	POTOMAC VALLEY		_	2		2
SC	SOUTH CAROLINA	140	5	409		554
SE	SOUTHEASTERN	14		33		47
SI	SAN DIEGO-IMPERIAL	4	5	896	51	956
SN	SIERRA NEVADA	170	5	182	1	358
SR	SNAKE RIVER	183	2	749	1	934
ST	SOUTH TEXAS	185	2	197		312
UT	UTAH	60	3	24		87
VA	VIRGINIA	125	3	73		198
WT		55		3		58
WV	WEST TEXAS WEST VIRGINIA	10		11		21
WY	WYOMING	79	2	44		125
TOTAL		4,943	150	9,935	208	15,236

2021 FLEX ATHLETE MEMBERS WITH A DISABILITY

Athletes are asked, but not mandated, to provide disability information on the registration form.

		BLIN VISUALLY			F OR Hearing		SICAL Bility		NITIVE Bility	NO. OF Athletes
LSC CODE	LSC NAME	FEMALE	MALE	FEMALE	MALE	FEMALE	MALE	FEMALE	MALE	ATHLETES
AD	ADIRONDACK	0	0	0	0	0	0	0	2	2
AK	ALASKA	2	1	1	0	0	0	1	5	10
АМ	ALLEGHENY MOUNTAIN	1	2	1	0	0	1	1	4	10
AR	ARKANSAS	1	0	2	1	0	0	1	1	6
AZ	ARIZONA	1	1	2	1	2	3	1	5	14
BD	BORDER	0	1	0	0	0	0	2	2	5
СА	SOUTHERN CALIFORNIA	6	7	2	5	7	3	9	21	53
сс	CENTRAL CALIFORNIA	1	0	0	0	0	0	0	2	3
со	COLORADO	4	1	6	2	4	0	4	7	25
СТ	CONNECTICUT	0	0	0	1	0	0	0	0	1
FG	FLORIDA GOLD COAST	0	0	0	0	0	1	0	1	2
FL	FLORIDA	3	1	4	0	4	1	4	14	29
GA	GEORGIA	1	1	0	0	1	0	2	2	7
GU	GULF	5	3	3	3	4	0	14	16	47
ні	HAWAIIAN	1	0	0	0	1	1	5	1	9
IA	IOWA	0	0	1	0	2	0	3	1	6
IE	INLAND EMPIRE	0	0	0	0	0	0	1	1	2
IL	ILLINOIS	0	1	0	0	0	0	0	2	3
IN	INDIANA	5	6	3	3	4	1	4	9	32
КҮ	KENTUCKY	1	0	0	0	0	1	1	1	4
LA	LOUISIANA	1	1	0	0	0	1	1	4	7
LE	LAKE ERIE	1	0	2	1	1	0	1	7	13
МА	MIDDLE ATLANTIC	1	4	0	1	2	0	2	5	14
MD	MARYLAND	0	2	0	0	3	3	1	6	15
ME	MAINE	1	0	1	0	0	0	0	1	3
мі	MICHIGAN	0	0	0	0	0	0	0	0	0
MN	MINNESOTA	0	1	2	0	0	0	1	3	7
MR	METROPOLITAN	1	1	1	0	1	0	2	0	6
MS	MISSISSIPPI	0	0	0	0	0	0	0	0	0
МТ	MONTANA	0	2	0	0	1	0	0	2	4

Athletes are asked, but not mandated, to provide disability information on the registration form.

		BLIN VISUALLY			F OR Hearing		SICAL BILITY		IITIVE BILITY	NO. OF
LSC CODE	LSC NAME	FEMALE	MALE	FEMALE	MALE	FEMALE	MALE	FEMALE	MALE	ATHLETES
MV	MISSOURI VALLEY	0	2	0	1	1	0	0	3	7
MW	MIDWESTERN	0	0	0	0	1	1	0	2	3
NC	NORTH CAROLINA	1	2	3	1	2	0	1	3	13
ND	NORTH DAKOTA	0	0	2	0	0	0	0	0	2
NE	NEW ENGLAND	1	2	0	1	0	1	2	5	12
NI	NIAGARA	4	2	3	2	2	3	5	7	28
NJ	NEW JERSEY	1	0	0	0	0	0	1	1	3
NM	NEW MEXICO	0	0	1	1	0	0	0	2	4
NT	NORTH TEXAS	0	0	0	0	0	0	0	0	0
ОН	оню	1	2	1	2	1	0	3	1	11
ОК	OKLAHOMA	0	0	0	0	0	0	0	0	0
OR	OREGON	0	1	2	1	4	3	4	2	17
oz	OZARK	0	0	0	0	0	0	0	0	0
PC	PACIFIC	2	2	0	2	1	3	6	13	29
PN	PACIFIC NORTHWEST	1	0	1	1	0	0	1	2	6
PV	POTOMAC VALLEY	0	1	1	4	2	0	1	2	11
SC	SOUTH CAROLINA	0	0	0	2	0	0	1	1	4
SD	SOUTH DAKOTA	0	0	0	0	0	0	0	0	0
SE	SOUTHEASTERN	2	1	1	1	5	3	2	7	21
SI	SAN DIEGO-IMPERIAL	2	1	4	0	3	1	2	7	20
SN	SIERRA NEVADA	5	0	4	4	2	2	3	7	25
SR	SNAKE RIVER	1	0	3	1	1	1	0	3	10
ST	SOUTH TEXAS	6	3	2	0	2	3	3	10	27
UT	UTAH	0	0	0	0	0	0	1	1	2
VA	VIRGINIA	6	2	1	0	0	1	4	3	16
WI	WISCONSIN	0	0	0	0	0	0	0	0	0
WT	WEST TEXAS	0	0	0	1	0	0	1	0	2
WV	WEST VIRGINIA	0	0	0	0	0	0	0	0	0
WY	WYOMING	0	0	0	0	1	0	2	1	4
TOTAL	1	70	57	60	43	65	38	104	208	616

2021 FLEX ATHLETE MEMBERS WITH A DISABILITY

2021 FLEX ATHLETE MEMBERSHIP — ETHNICITY

Athletes are asked, but not mandated, to provide ethnicity information on the registration form.

		AMEF	ICAN Rican Lack		ND. AND Native	ASI	AN	HISPAI Lat			IAW. AND Pac. Isl.	WH	ITE	OTH	IER	МІХ	ED	NO RES	PONSE
LSC Code	LSC NAME	FEMALE	MALE	FEMALE	MALE	FEMALE	MALE	FEMALE	MALE	FEMALE	MALE	FEMALE	MALE	FEMALE	MALE	FEMALE	MALE	FEMALE	MALE
AD	ADIRONDACK	0	0	0	0	4	1	0	1	0	0	54	31	0	0	2	0	47	22
AK	ALASKA	0	0	10	6	5	0	1	0	1	1	98	73	2	0	24	25	163	145
AM	ALLEGHENY MOUNTAIN	2	1	0	0	8	21	3	0	0	0	184	145	3	3	14	9	87	75
AR	ARKANSAS	2	6	0	0	7	2	1	1	0	0	82	57	0	2	4	5	17	8
AZ	ARIZONA	2	5	3	1	12	19	34	37	0	1	272	216	5	9	52	33	279	231
BD	BORDER	1	3	0	1	4	7	97	94	0	0	40	30	0	1	27	30	268	221
CA	SOUTHERN CALIFORNIA	27	17	1	1	137	212	192	170	7	8	563	495	23	15	243	201	885	895
сс	CENTRAL CALIFORNIA	0	0	1	0	4	8	10	12	0	0	65	67	3	5	22	12	53	56
со	COLORADO	5	3	0	1	8	8	18	9	1	0	344	226	7	2	50	51	199	171
СТ	CONNECTICUT	3	3	0	0	5	8	1	5	0	0	51	28	3	1	3	6	89	76
FG	FLORIDA GOLD COAST	5	7	0	0	2	3	20	32	0	0	46	46	1	1	9	12	163	195
FL	FLORIDA	23	21	1	0	52	60	56	59	0	3	640	497	12	17	100	91	643	620
GA	GEORGIA	31	24	0	0	2	7	7	8	2	1	169	105	2	2	14	18	204	150
GU	GULF	43	29	0	1	75	107	93	71	3	1	409	371	8	13	94	79	372	341
ні	HAWAIIAN	0	0	1	0	30	33	2	1	7	4	31	23	0	0	28	27	146	114
IA	IOWA	1	0	0	0	5	8	3	3	0	0	173	123	1	1	8	8	215	166
IE	INLAND EMPIRE	0	1	1	0	8	8	2	2	0	0	80	55	1	0	11	6	50	47
IL	ILLINOIS	5	4	0	2	11	16	10	2	0	0	128	81	1	3	24	18	89	75
IN	INDIANA	3	4	1	0	26	19	32	29	0	0	588	481	4	3	47	27	221	186
КҮ	KENTUCKY	1	0	0	0	3	5	5	1	0	0	71	58	2	4	5	5	37	40
LA	LOUISIANA	11	11	0	0	8	11	14	5	0	0	115	135	1	1	16	11	172	160
LE	LAKE ERIE	1	1	0	0	7	8	5	3	0	0	137	99	0	0	7	3	51	63
MA	MIDDLE ATLANTIC	3	4	0	0	25	24	13	9	1	0	258	259	6	4	27	26	142	121
MD	MARYLAND	30	31	0	0	24	22	0	6	0	0	197	170	2	0	28	16	61	48
ME	MAINE	0	0	0	0	1	1	0	0	0	0	93	46	0	0	2	0	6	2
МІ	MICHIGAN	3	4	0	0	4	0	2	0	0	0	24	23	0	0	5	1	9	11
MN	MINNESOTA	3	2	0	0	5	6	3	3	0	0	178	99	11	4	9	8	146	101
MR	METROPOLI-	9	6	0	0	31	34	25	29	0	0	120	101	4	2	23	23	120	122
MS	MISSISSIPPI	0	0	0	0	0	0	0	0	0	0	1	0	0	0	0	0	0	0
MT	MONTANA	0	1	1	0	0	1	2	2	0	0	82	56	0	3	4	6	45	31
MV	MISSOURI	3	0	0	0	7	13	1	4	0	0	142	92	2	1	13	5	109	87
MW	MIDWESTERN	1	1	0	0	2	5	0	0	0	0	39	33	0	0	0	2	59	42

Athletes are asked, but not mandated, to provide ethnicity information on the registration form.

		AFRI Amer Or Bi	ICAN		ND. AND Native	ASI	IAN	HISPAI Lat	NIC OR Ino	NATIVE H Other F		WH	IITE	OTH	IER	MD	(ED	NO RES	PONSE
LSC CODE	LSC NAME	FEMALE	MALE	FEMALE	MALE	FEMALE	MALE	FEMALE	MALE	FEMALE	MALE	FEMALE	MALE	FEMALE	MALE	FEMALE	MALE	FEMALE	MALE
NC	NORTH CAROLINA	10	10	3	0	11	9	19	17	1	0	390	314	5	4	46	28	380	334
ND	NORTH DAKOTA	0	0	0	0	0	0	0	0	0	0	64	46	1	1	3	0	21	12
NE	NEW ENGLAND	2	0	1	0	18	28	4	4	0	0	189	136	9	7	17	17	95	90
NI	NIAGARA	20	14	1	0	24	44	10	5	0	0	449	322	5	12	34	28	177	148
NJ	NEW JERSEY	1	1	0	0	25	47	3	4	0	0	134	91	0	6	17	17	86	100
NM	NEW JERSEY	0	2	4	0	46	36	20	25	0	1	74	78	0	4	33	32	90	78
NT	NORTH TEXAS	1	0	0	0	0	1	0	0	0	0	1	1	0	0	0	0	0	0
ОН	оню	3	3	0	1	10	9	5	5	0	0	186	177	0	0	19	16	159	128
ОК	OKLAHOMA	0	0	1	0	0	1	1	0	0	0	4	8	0	0	3	1	5	4
OR	OREGON	2	1	2	2	27	41	34	17	0	2	367	247	2	5	74	46	218	151
oz	OZARK	1	1	0	0	2	1	0	0	0	0	25	29	0	0	3	0	31	17
РС	PACIFIC	7	6	2	3	132	200	32	36	3	2	349	307	14	9	115	79	536	468
PN	PACIFIC NORTHWEST	3	0	0	0	38	49	4	4	1	0	147	133	2	4	32	18	150	138
PV	POTOMAC VALLEY	56	31	0	1	54	68	27	19	0	0	361	302	14	8	74	67	265	259
sc	SOUTH CAROLINA	2	6	1	1	1	2	0	3	0	0	44	34	0	2	0	4	58	44
SD	SOUTH DAKOTA	0	0	0	0	0	0	0	0	0	0	1	3	0	0	0	0	3	1
SE	SOUTHEASTERN	18	13	1	0	35	31	10	6	0	0	310	260	4	3	28	20	274	273
SI	SAN DIEGO- IMPERIAL	1	3	1	2	23	28	24	34	0	1	245	194	6	6	87	66	372	357
SN	SIERRA NEVADA	6	5	1	3	51	48	24	24	2	6	297	234	4	7	104	89	661	598
SR	SNAKE RIVER	0	0	1	0	1	2	5	3	0	0	150	108	4	1	10	9	45	47
ST	SOUTH TEXAS	5	6	0	1	25	34	97	102	0	2	158	196	1	2	52	62	158	152
UT	UTAH	1	0	0	0	1	3	3	4	1	0	181	130	0	0	8	8	50	69
VA	VIRGINIA	21	19	0	0	21	14	16	18	0	0	292	213	3	4	29	40	91	76
WT	WEST TEXAS	0	0	0	0	0	0	0	0	0	0	0	3	0	0	0	0	1	0
wv	WEST VIRGINIA	0	0	0	0	1	1	1	3	0	0	20	16	0	0	7	5	110	112
WI	WISCONSIN	0	0	0	0	1	1	0	0	0	0	7	6	0	0	0	0	20	30
WY	WYOMING	0	2	0	0	1	1	3	2	1	0	85	80	0	0	4	3	33	31
	TOTAL	378	312	39	27	1,070	1,376	994	933	31	33		7,989	178	182			9,236	8,339
	% OF TOTAL FLEX Thletes (44,255)	.9%	.7%	.1%	.1%	2.4%	3.1%	2.2%	2.1%	.1%	.1%	22.6%	18.1%	.4%	.4%	3.9%	3.2%	20.9%	18.8%

NOTE: 39.7% of athletes did not respond to the ethnicity question on their registration form. Response to this question is not mandatory.

2021 FLEX ATHLETE MEMBERSHIP — ETHNICITY

Seasonal Athlete Membership

SEASON 1 AND SEASON 2: At the option of the Local Swimming Committee (LSC), seasonal athlete membership may be offered for one or two periods of not more than 150 days per period. The beginning and ending dates of each seasonal period is determined by the LSC.

INDIVIDUAL SEASON: The LSC may also offer a seasonal membership for an unspecified but continuous period of not more than 150 days commencing on the date of registration.

An athlete can only register as a seasonal athlete for one period (Season 1, Season 2 or Individual Season) within a registration year. If they would like to extend their membership beyond the seasonal membership, they are required to change to Premium and pay the difference.

The seasonal membership program offers a competitive swimming program to those athletes who swim for only part of the year. They may compete in USA Swimming competitions below the Zone Championship level.

All seasonal athletes join USA Swimming through their LSC, one of 59 local organizations responsible for administering USA Swimming activities in a defined geographical area. Within each LSC, a designated Registration/Membership Chair is responsible for providing athlete information and applications to all interested individuals.

Seasonal athlete membership provides liability and secondary accident medical insurance coverage for the designated period of the membership.

Number of LSCs with one seasonal membership type only:* 30

Number of LSCs with two or three seasonal membership types:** 16

Number of LSCs with no seasonal memberships: 13

* Season 1, Season 2 or Individual Season

** Season 1, Season 2 and/or Individual Season

SEASON 1 ATHLETE MEMBERSHIP 2020 VS. 2021

LSC CODE	LSC NAME	2020	2021	INC./DEC.
AD	ADIRONDACK	6	201	195
AM	ALLEGHENY MOUNTAIN	50	81	31
AR	ARKANSAS	14	15	1
AZ	ARIZONA	27	0	-27
CA	SOUTHERN CALIFORNIA	116	1,145	1,029
СС	CENTRAL CALIFORNIA	0	16	16
со	COLORADO	354	883	529
СТ	CONNECTICUT	18	185	167
FL	FLORIDA	195	1,034	839
GA	GEORGIA	129	106	-23
ні	HAWAIIAN	0	32	32
IA	IOWA	0	312	312
IN	INDIANA	66	882	816
КҮ	KENTUCKY	0	14	14
LA	LOUISIANA	6	11	5
ME	MAINE	100	23	-77
MN	MINNESOTA	290	717	427
MW	MIDWESTERN	0	118	118
MS	MISSISSIPPI	9	121	112
ND	NORTH DAKOTA	84	71	-13
NI	NIAGARA	14	20	6
NM	NEW MEXICO	0	33	33
NT	NORTH TEXAS	23	202	179
ОН	оніо	0	35	35
OR	OREGON	0	264	264
PC	PACIFIC	95	496	40:
PN	PACIFIC NORTHWEST	1	0	-:
PV	POTOMAC VALLEY	15	0	-15
SC	SOUTH CAROLINA	2	15	13
SD	SOUTH DAKOTA	0	3	
SE	SOUTHEASTERN	237	45	-192
SI	SAN DIEGO-IMPERIAL	0	21	2:
SR	SNAKE RIVER	6	18	12
ST	SOUTH TEXAS	0	81	8:
UT	UTAH	21	24	3
VA	VIRGINIA	0	51	51
WT	WEST TEXAS	0	28	28
WI	WISCONSIN	82	1	-81
WV	WEST VIRGINIA	0	5	
WY	WYOMING	7	104	97
TOTAL		1,967	7,413	5,44

SEASON 2 ATHLETE MEMBERSHIP 2020 VS. 2021

LSC CODE	LSC NAME	2019	2020	INC./DEC.
AZ	ARIZONA	12	86	74
BD	BORDER	0	17	17
СС	CENTRAL CALIFORNIA	0	2	2
со	COLORADO	38	10	-28
GA	GEORGIA	26	63	37
LA	LOUISIANA	0	84	84
ME	MAINE	3	63	60
MV	MISSOURI VALLEY	1,245	2,214	969
ND	NORTH DAKOTA	0	132	132
ОН	ОНІО	91	0	-91
ОК	OKLAHOMA	0	1	1
OZ	OZARK	3	0	-3
PC	PACIFIC	1,205	11	-1,194
PN	PACIFIC NORTHWEST	15	240	225
SD	SOUTH DAKOTA	69	127	58
SE	SOUTHEASTERN	25	17	-8
SR	SNAKE RIVER	1	0	-1
UT	UTAH	84	141	57
WI	WISCONSIN	0	320	320
TOTAL		2,817	3,528	711

INDIVIDUAL SEASON ATHLETE MEMBERSHIP 2020 VS. 2021

LSC CODE	LSC NAME	2020	2021	INC./DEC.
AK	ALASKA	11	12	1
СС	CENTRAL CALIFORNIA	13	42	29
GU	GULF	76	201	125
IA	IOWA	189	275	86
IE	INLAND EMPIRE	26	72	46
LE	LAKE ERIE	34	151	117
MD	MARYLAND	10	25	15
MI	MICHIGAN	233	817	584
MT	MONTANA	16	39	23
NM	NEW MEXICO	0	6	6
NC	NORTH CAROLINA	100	60	-40
ОН	ОНІО	131	251	120
OZ	OZARK	0	65	65
PC	PACIFIC	9	0	-9
PV	POTOMAC VALLEY	0	44	44
SD	SOUTH DAKOTA	48	233	185
SE	SOUTHEASTERN	57	44	-13
SN	SIERRA NEVADA	297	484	187
SR	SNAKE RIVER	1	1	C
VA	VIRGINIA	7	0	-7
TOTAL		1,258	2,822	1,564



NEWS/RENEWS BY AGE GROUPS – 2021 SEASON 1 ATHLETE MEMBERSHIP

AGE	NEW FEMALE	RENEW FEMALE	TOTAL FEMALE	NEW MALE	RENEW MALE	TOTAL MALE	GRAND TOTAL
8 & UNDER	591	118	709	458	81	539	1,248
9	265	119	384	216	111	327	711
10	285	157	442	199	150	349	791
11	254	211	465	211	152	363	828
12	207	262	469	183	181	364	833
13	147	241	388	122	170	292	680
14	90	236	326	96	150	246	572
15	70	199	269	77	157	234	503
16	52	151	203	49	112	161	364
17	30	148	178	37	101	138	316
18	8	86	94	17	57	74	168
19 & OVER	18	203	221	16	162	178	399
TOTAL	2,017	2,131	4,148	1,681	1,584	3,265	7,413

New membership is defined as someone who has not been registered since 1994. Renewed membership is defined as someone who prior to registering for 2020 had been registered as any membership type in any year since 1994. Ages are calculated as of December 31, 2021.

2020 VS. 2021 SEASON 1 ATHLETE MEMBERSHIP

AGE	2019 FEMALE	2020 FEMALE	INC./DEC.	2019 MALE	2020 MALE	INC./DEC	2019 TOTAL F/M	2020 TOTAL F/M	INC./DEC.
8 & UNDER	69	709	640	43	539	496	112	1,248	1,136
9	74	384	310	32	327	295	106	711	605
10	89	442	353	67	349	282	156	791	635
11	113	465	352	65	363	298	178	828	650
12	102	469	367	89	364	275	191	833	642
13	104	388	284	76	292	216	180	680	500
14	108	326	218	79	246	167	187	572	385
15	83	269	186	76	234	158	159	503	344
16	63	203	140	49	161	112	112	364	252
17	82	178	96	56	138	82	138	316	178
18	74	94	20	43	74	31	117	168	51
19 & OVER	206	221	15	128	178	50	334	399	65
TOTAL	1,167	4,148	2,981	803	3,265	2,462	1,970	7,413	5,443

NEWS/RENEWS BY AGE GROUPS – 2021 SEASON 2 ATHLETE MEMBERSHIP

AGE	NEW FEMALE	RENEW FEMALE	TOTAL FEMALE	NEW MALE	RENEW MALE	TOTAL MALE	GRAND TOTAL
8 & UNDER	259	103	362	251	85	336	698
9	112	88	200	77	78	155	355
10	99	124	223	80	87	167	390
11	89	139	228	82	86	168	396
12	57	145	202	81	88	169	371
13	61	125	186	53	83	136	322
14	39	102	141	27	93	120	261
15	16	85	101	24	64	88	189
16	23	72	95	16	60	76	171
17	12	78	90	12	63	75	165
18	8	46	54	11	38	49	103
19 & OVER	3	54	57	2	48	50	107
TOTAL	778	1,161	1,939	716	873	1,589	3,528

New membership is defined as someone who has not been registered since 1994. Renewed membership is defined as someone who prior to registering for 2021 had been registered as any membership type in any year since 1994. Ages are calculated as of December 31, 2021.

2020 VS. 2021 SEASON 2 ATHLETE MEMBERSHIP

AGE	2019 FEMALE	2020 FEMALE	INC./DEC.	2019 MALE	2020 MALE	INC./DEC	2019 TOTAL F/M	2020 TOTAL F/M	INC./DEC.
8 & UNDER	132	362	230	116	336	220	248	698	450
9	143	200	57	109	155	46	252	355	103
10	184	223	39	139	167	28	323	390	67
11	171	228	57	161	168	7	332	396	64
12	170	202	32	143	169	26	313	371	58
13	188	186	-2	120	136	16	308	322	14
14	143	141	-2	134	120	-14	277	261	-16
15	119	101	-18	92	88	-4	211	189	-22
16	90	95	5	77	76	-1	167	171	4
17	83	90	7	66	75	9	149	165	16
18	60	54	-6	47	49	2	107	103	-4
19 & OVER	61	57	-4	69	50	-19	130	107	-23
TOTAL	1,544	1,939	395	1,273	1,589	316	2,817	3,528	711

NEWS/RENEWS BY AGE GROUPS 2021 INDIVIDUAL SEASON ATHLETE MEMBERSHIP

AGE	NEW FEMALE	RENEW FEMALE	TOTAL FEMALE	NEW MALE	RENEW MALE	TOTAL MALE	GRAND TOTAL
8 & UNDER	153	22	175	122	23	145	320
9	94	33	127	68	31	99	226
10	83	68	151	60	43	103	254
11	84	73	157	55	61	116	273
12	69	96	165	54	60	114	279
13	67	107	174	28	72	100	274
14	45	100	145	39	77	116	261
15	32	95	127	33	68	101	228
16	25	82	107	42	69	111	218
17	9	72	81	12	58	70	151
18	6	55	61	12	39	51	112
19 & OVER	10	110	120	14	92	106	226
TOTAL	677	913	1,590	539	693	1,232	2,822

New membership is defined as someone who has not been registered since 1994. Renewed membership is defined as someone who prior to registering for 2021 had been registered as any membership type in any year since 1994. Ages are calculated as of December 31, 2021.

2020 VS. 2021 INDIVIDUAL SEASON ATHLETE MEMBERSHIP

AGE	2019 FEMALE	2020 FEMALE	INC./DEC.	2019 MALE	2020 MALE	INC./DEC	2019 TOTAL F/M	2020 TOTAL F/M	INC./DEC.
8 & UNDER	21	175	154	25	145	120	46	320	274
9	32	127	95	24	99	75	56	226	170
10	58	151	93	40	103	63	98	254	156
11	63	157	94	52	116	64	115	273	158
12	63	165	102	57	114	57	120	279	159
13	75	174	99	38	100	62	113	274	161
14	59	145	86	44	116	72	103	261	158
15	54	127	73	42	101	59	96	228	132
16	66	107	41	32	111	79	98	218	120
17	46	81	35	37	70	33	83	151	68
18	53	61	8	45	51	6	98	112	14
19 & OVER	136	120	-16	96	106	10	232	226	-6
TOTAL	726	1,590	864	532	1,232	700	1,258	2,822	1,564

NEWS/RENEWS BY AGE GROUPS 2021 COMBINED SEASONAL ATHLETE MEMBERSHIP

(includes Season 1, Season 2 and Individual Season)

AGE	NEW FEMALE	RENEW FEMALE	TOTAL Female	% OF TOTAL Athletes	NEW MALE	RENEW MALE	TOTAL Male	% OF TOTAL Athletes	GRAND TOTAL	% OF TOTAL Athletes
8 & UNDER	1,003	243	1,246	9.1%	831	189	1,020	7.4%	2,266	16.5%
9	471	240	711	5.2%	361	220	581	4.2%	1,292	9.4%
10	467	349	816	5.9%	339	280	619	4.5%	1,435	10.4%
11	427	423	850	6.2%	348	299	647	4.7%	1,497	10.9%
12	333	503	836	6.1%	318	329	647	4.7%	1,483	10.8%
13	275	473	748	5.4%	203	325	528	3.8%	1,276	9.3%
14	174	438	612	4.4%	162	320	482	3.5%	1,094	7.9%
15	118	379	497	3.6%	134	289	423	3.1%	920	6.7%
16	100	305	405	2.9%	107	241	348	2.5%	753	5.5%
17	51	298	349	2.5%	61	222	283	2.1%	632	4.6%
18	22	187	209	1.5%	40	134	174	1.3%	383	2.8%
19 & OVER	31	367	398	2.9%	32	302	334	2.4%	732	5.3%
TOTAL	3,472	4,205	7,677	55.8%	2,936	3,150	6,086	44.2%	13,763	

New membership is defined as someone who has not been registered since 1994. Renewed membership is defined as someone who prior to registering for 2021 had been registered as any membership type in any year since 1994. Ages are calculated as of December 31, 2021. The average age of a seasonal athlete is 12.

2020 VS. 2021 COMBINED SEASONAL ATHLETE MEMBERSHIP

(includes Season 1, Season 2 and Individual Season)

AGE	2019 FEMALE	2020 FEMALE	INC./DEC.	2019 MALE	2020 MALE	INC. /DEC	2019 TOTAL F/M	2020 TOTAL F/M	INC./DEC.
8 & UNDER	222	1,246	1,024	184	1,020	836	406	2,266	1,860
9	249	711	462	165	581	416	414	1,292	878
10	331	816	485	246	619	373	577	1,435	858
11	347	850	503	278	647	369	625	1,497	872
12	335	836	501	289	647	358	624	1,483	859
13	367	748	381	234	528	294	601	1,276	675
14	310	612	302	257	482	225	567	1,094	527
15	256	497	241	210	423	213	466	920	454
16	219	405	186	158	348	190	377	753	376
17	211	349	138	159	283	124	370	632	262
18	187	209	22	135	174	39	322	383	61
19 & OVER	403	398	-5	293	334	41	696	732	36
TOTAL	3,437	7,677	4,240	2,608	6,086	3,478	6,045	13,763	7,718

2021 SEASONAL ATHLETE MEMBERS WITH A DISABILITY

(includes Season 1, Season 2 and Individual Season)

Athletes are asked, but not mandated, to provide disability information on the registration form.

		BLIN VISUALLY		DEA Hard of		PHYS DISAE		COGI Disa	NITIVE BILITY	
LSC CODE	LSC NAME	FEMALE	MALE	FEMALE	MALE	FEMALE	MALE	FEMALE	MALE	NO. OF Athletes
AD	ADIRONDACK	0	0	0	0	1	0	0	0	1
АК	ALASKA	0	0	0	0	0	0	1	1	2
AM	ALLEGHENY MOUNTAIN	0	0	0	0	0	0	0	0	0
AR	ARKANSAS	0	0	0	0	0	0	0	0	0
AZ	ARIZONA	0	0	0	0	0	0	0	0	0
BD	BORDER	0	0	0	0	0	0	0	0	0
CA	SOUTHERN CALIFORNIA	0	3	0	1	2	1	2	3	11
сс	CENTRAL CALIFORNIA	2	2	0	0	0	0	0	1	5
со	COLORADO	0	1	2	0	5	0	3	3	12
СТ	CONNECTICUT	0	2	0	0	0	1	0	0	3
FG	FLORIDA GOLD COAST	0	0	0	0	0	0	0	0	0
FL	FLORIDA	3	2	1	1	1	1	0	6	15
GA	GEORGIA	0	1	0	0	1	0	1	2	5
GU	GULF	1	2	0	0	0	0	1	0	4
ні	HAWAIIAN	0	0	0	0	0	0	0	0	0
IA	IOWA	0	1	2	3	2	3	1	1	12
IE	INLAND EMPIRE	0	0	0	0	0	0	0	0	0
IL	ILLINOIS	0	0	0	0	0	0	0	0	0
IN	INDIANA	1	4	2	0	2	0	2	6	17
КҮ	KENTUCKY	0	0	0	0	0	0	0	0	0
LA	LOUISIANA	0	0	0	1	0	0	1	1	2
LE	LAKE ERIE	0	0	0	1	0	0	1	0	2
МА	MIDDLE ATLANTIC	0	0	0	0	0	0	0	0	0
MD	MARYLAND	0	0	0	0	0	0	0	0	0
ME	MAINE	0	0	0	1	0	0	0	0	1
МІ	MICHIGAN	1	0	1	3	2	0	1	5	13
MN	MINNESOTA	0	0	2	2	1	0	2	6	13
MR	METROPOLITAN	0	0	0	0	0	0	0	0	0
MS	MISSISSIPPI	0	0	0	0	0	0	0	0	0
МТ	MONTANA	0	0	0	0	0	0	0	0	0

2021 SEASONAL ATHLETE MEMBERS WITH A DISABILITY

(includes Season 1, Season 2 and Individual Season) Athletes are asked, but not mandated, to provide disability information on the registration form.

		BLINI Visually			F OR Hearing	PHYS Disai	SICAL Bility	COGN Disae		
LSC CODE	LSC NAME	FEMALE	MALE	FEMALE	MALE	FEMALE	MALE	FEMALE	MALE	NO. OF Athletes
MV	MISSOURI VALLEY	1	2	2	0	3	0	1	2	10
MW	MIDWESTERN	0	0	0	0	0	0	1	0	1
NC	NORTH CAROLINA	0	0	0	0	0	0	0	1	1
ND	NORTH DAKOTA	0	1	0	0	1	1	0	1	4
NE	NEW ENGLAND	0	0	0	0	0	0	0	0	C
NI	NIAGARA	0	0	0	0	0	0	0	0	0
NJ	NEW JERSEY	0	0	0	0	0	0	0	0	0
NM	NEW MEXICO	1	0	0	0	1	0	0	0	2
NT	NORTH TEXAS	0	0	0	0	1	0	0	1	2
ОН	оніо	1	0	0	0	2	1	1	1	5
ОК	OKLAHOMA	0	0	0	0	0	0	0	0	0
OR	OREGON	0	0	0	0	0	0	0	0	0
OZ	OZARK	0	0	0	0	0	0	0	0	0
РС	PACIFIC	0	0	1	0	0	0	0	1	2
PN	PACIFIC NORTHWEST	1	0	1	0	0	1	0	0	3
PV	POTOMAC VALLEY	0	0	0	1	0	0	0	0	1
SC	SOUTH CAROLINA	0	0	0	0	0	0	0	0	0
SD	SOUTH DAKOTA	0	0	1	1	0	1	0	0	3
SE	SOUTHEASTERN	0	0	0	0	0	0	0	1	1
SI	SAN DIEGO-IMPERIAL	0	0	0	0	0	0	0	0	0
SN	SIERRA NEVADA	1	5	1	2	3	1	1	4	18
SR	SNAKE RIVER	0	0	0	0	1	0	0	0	1
ST	SOUTH TEXAS	0	1	0	0	0	0	0	0	1
UT	UTAH	0	0	0	0	0	0	0	1	1
VA	VIRGINIA	0	0	0	0	0	1	0	0	1
WI	WISCONSIN	0	0	0	0	1	1	3	1	6
WT	WEST TEXAS	0	0	0	1	0	0	0	1	2
WV	WEST VIRGINIA	0	0	0	0	0	0	0	0	C
WY	WYOMING	0	1	1	0	0	0	0	0	2
TOTAL		13	28	17	18	30	13	23	50	185

2021 SEASONAL ATHLETE MEMBERSHIP – ETHNICITY

(includes Season 1, Season 2 and Individual Season)

Athletes are asked, but not mandated, to provide ethnicity information on the registration form.

		AFRI Amer Or B	ICAN	AMER. II Alaska		ASI	AN	HISPAI Lat		NATIVE H Other F		WH	IITE	OTH	IER	МІХ	ED	NO RESI	PONSE
LSC Code	LSC NAME	FEMALE	MALE	FEMALE	MALE	FEMALE	MALE	FEMALE	MALE	FEMALE	MALE	FEMALE	MALE	FEMALE	MALE	FEMALE	MALE	FEMALE	MALE
AD	ADIRONDACK	2	0	0	0	7	6	0	0	0	0	44	23	0	0	9	1	56	53
AK	ALASKA	1	1	0	1	0	1	0	0	0	0	2	2	0	0	0	0	3	1
AM	ALLEGHENY MOUNTAIN	0	0	0	0	2	1	0	0	0	0	19	16	0	0	0	0	24	19
AR	ARKANSAS	0	0	0	0	1	1	3	0	0	0	4	2	1	0	2	0	1	0
AZ	ARIZONA	3	2	0	0	0	2	1	2	0	0	15	20	0	1	9	6	13	12
BD	BORDER	0	0	0	0	0	0	4	2	0	0	0	2	0	0	1	1	2	5
CA	SOUTHERN CALI- FORNIA	4	2	1	0	58	77	42	33	3	2	110	101	9	7	55	54	308	279
сс	CENTRAL CALI- FORNIA	5	1	0	0	0	1	3	3	0	0	19	6	1	0	2	0	15	4
со	COLORADO	1	1	1	1	6	6	9	8	0	0	244	175	3	0	21	17	249	151
СТ	CONNECTICUT	1	2	0	0	7	8	2	4	0	0	61	34	0	0	6	2	29	29
FL	FLORIDA	6	5	0	0	7	8	16	12	0	0	307	229	3	3	23	26	223	166
GA	GEORGIA	2	1	0	0	3	7	4	9	0	0	59	37	0	0	5	7	15	20
GU	GULF	3	2	1	0	13	11	7	7	0	0	29	28	1	0	6	5	45	43
ні	HAWAIIAN	0	0	0	0	1	1	1	2	0	0	9	3	0	0	1	1	10	3
IA	IOWA	4	2	1	1	3	2	4	4	0	0	226	175	1	0	9	4	88	63
IE	INLAND EMPIRE	0	0	0	0	0	0	0	1	0	0	35	17	0	0	3	4	4	8
IN	INDIANA	16	15	0	0	12	16	16	17	0	0	293	231	7	4	29	24	115	87
КҮ	KENTUCKY	0	0	0	0	1	1	1	1	0	0	3	3	0	0	0	0	2	2
LA	LOUISIANA	0	0	0	0	0	0	0	0	0	0	4	5	0	0	0	0	39	47
LE	LAKE ERIE	0	0	0	0	3	1	2	3	0	0	36	32	0	0	2	1	39	32
MD	MARYLAND	0	0	0	0	0	0	0	1	0	1	10	6	0	1	2	1	1	2
ME	MAINE	1	0	0	0	1	0	1	0	0	0	29	23	0	0	2	2	16	11
мі	MICHIGAN	5	7	1	1	17	22	1	5	1	0	209	137	4	1	20	17	197	172
MN	MINNESOTA	0	0	0	0	13	9	2	2	0	0	195	113	1	1	12	6	228	135
MS	MISSISSIPPI	3	6	0	0	3	3	1	0	1	0	25	19	1	1	3	2	24	29
МТ	MONTANA	0	0	1	0	0	0	0	0	0	0	4	4	0	0	0	0	15	15
мv	MISSOURI VALLEY	5	2	1	2	0	4	32	17	1	1	337	249	0	0	21	16	831	695
MW	MIDWESTERN	0	0	0	0	0	0	0	1	0	0	39	20	0	0	0	0	38	20
NC	NORTH CARO-	0	0	0	0	0	0	0	2	0	0	16	6	0	0	0	2	17	17
ND	NORTH DAKOTA	1	1	2	1	1	2	1	0	0	0	80	60	0	0	2	5	28	19

(includes Season 1, Season 2 and Individual Season) Athletes are asked, but not mandated, to provide ethnicity information on the registration form.

		AME	ICAN Rican Lack	AMER. I Alaska	ND. AND Native	ASI	AN		NIC OR 'INO	NATIVE H Other F	IAW. AND Pac. Isl.	WH	IITE	OTI	HER	МІХ	(ED	NO RES	PONSE
LSC CODE	LSC NAME	FEMALE	MALE	FEMALE	MALE	FEMALE	MALE	FEMALE	MALE	FEMALE	MALE	FEMALE	MALE	FEMALE	MALE	FEMALE	MALE	FEMALE	MALE
NI	NIAGARA	1	0	0	0	0	1	0	1	0	1	3	8	0	0	2	0	1	2
NM	NEW MEXICO	2	1	0	0	0	3	4	3	1	0	10	10	0	0	0	2	2	1
NT	NORTH TEXAS	4	3	0	1	18	33	2	9	0	0	40	29	0	2	10	4	21	26
ОН	оню	3	2	0	0	7	12	1	3	0	0	86	55	2	0	6	4	63	42
ОК	OKLAHOMA	0	0	0	0	0	0	0	0	0	0	0	0	0	0	0	0	1	0
OR	OREGON	0	0	1	0	2	0	3	0	0	0	37	25	0	0	7	5	91	93
oz	OZARK	0	5	0	0	4	3	1	2	0	0	16	17	0	0	1	3	3	10
PC	PACIFIC	2	2	0	2	23	17	32	24	0	1	84	65	12	6	28	23	92	94
PN	PACIFIC NORTH-	1	1	2	0	16	22	0	1	0	0	41	40	0	2	12	6	39	57
PV	POTOMAC VAL-	2	3	0	0	6	17	0	1	0	0	5	2	0	1	1	1	3	2
sc	SOUTH CARO- LINA	0	0	0	0	0	0	0	0	0	0	4	7	0	0	0	0	2	2
SD	SOUTH DAKOTA	1	0	3	1	0	1	2	1	0	0	91	55	0	1	1	4	125	77
SE	SOUTHEASTERN	2	0	0	0	1	0	0	1	0	0	44	21	0	0	0	0	19	18
SI	SAN DIEGO-	0	0	0	0	1	3	0	0	0	0	7	0	0	0	3	1	3	3
SN	SIERRA NEVADA	2	3	3	0	4	9	7	7	1	1	68	70	1	3	23	17	160	105
SR	SNAKE RIVER	0	0	0	0	0	1	0	0	0	0	8	8	0	0	1	0	0	1
ST	SOUTH TEXAS	2	2	2	0	1	0	6	15	0	0	8	11	1	2	8	13	4	6
UT	UTAH	0	0	0	0	1	3	1	1	0	1	65	46	0	0	1	1	28	17
VA	VIRGINIA	2	1	0	0	1	1	0	1	0	0	15	7	0	0	1	3	10	9
WI	WISCONSIN	1	0	0	1	4	5	4	2	0	0	140	94	1	0	5	2	33	29
WT	WEST TEXAS	0	0	0	0	3	0	3	4	0	0	8	8	0	0	1	0	1	0
wv	WEST VIRGINIA	0	0	0	0	0	0	0	0	0	0	1	1	0	0	0	0	0	3
WY	WYOMING	0	0	0	1	0	0	1	0	0	0	39	26	0	1	2	1	24	9
TOTA	L	88	73	20	13	251	321	220	212	8	8	3,283	2,383	49	37	358	294	3,400	2,745
SEAS	F TOTAL Onal ETES (13,763)	.6%	.5%	.1%	.1%	1.8%	2.3%	1.6%	1.5%	.1%	.1%	23.9%	17.3%	.4%	.3%	2.6%	2.1%	24.7%	19.9%

NOTE: 44.6% of athletes did not respond to the ethnicity question on their registration form. Response to this question is not mandatory.

2021 SEASONAL ATHLETE MEMBERSHIP – ETHNICITY

Single-Meet Open Water Athlete Membership

At the option of the Local Swimming Committee (LSC), singlemeet open water athlete membership may be offered for the specific date(s) of an open water competition(s). The athlete must compete unattached. Single-meet open water athletes may compete in USA Swimming competitions below the Zone Championship level.

All single-meet open water athletes join USA Swimming through their LSC, one of 59 local organizations responsible for administering USA Swimming activities in a defined geographical area. Within each LSC, a designated Registration/Membership Chair is responsible for providing athlete information and applications to all interested individuals.

There is no limit to how many times an athlete can join as a single-meet open water member during a given registration year. Single-meet open water membership is valid for a period of three days.

Single-meet open water membership provides liability and secondary accident medical insurance coverage for the designated period of the membership.

2020 VS. 2021 SINGLE-MEET OPEN WATER ATHLETE MEMBERSHIP

LSC CODE	LSC NAME	2020	2021	INC./DEC.
СА	SOUTHERN CALIFORNIA	0	1	1
со	COLORADO	10	2	-8
СТ	CONNECTICUT	0	4	4
GU	GULF	5	0	-5
МА	MIDDLE ATLANTIC	0	1	1
MR	METROPOLITAN	12	0	-12
MN	MINNESOTA	0	1	1
NC	NORTH CAROLINA	5	3	-2
SC	SOUTH CAROLINA	0	14	14
SD	SOUTH DAKOTA	0	1	1
TOTAL		32	27	-5

For registration year 2021, number of LSCs with single-meet open water memberships – 8

NEWS/RENEWS BY AGE GROUPS 2021 SINGLE-MEET OPEN WATER ATHLETE MEMBERSHIP

AGE	NEW FEMALE	RENEW FEMALE	TOTAL FEMALE	NEW MALE	RENEW MALE	TOTAL MALE	GRAND TOTAL
10	1	0	1	0	0	0	1
14	0	1	1	0	0	0	1
17	0	0	0	0	1	1	1
19 & OVER	3	9	12	2	10	12	24
TOTAL	4	10	14	2	11	13	27

New membership is defined as someone who has not been registered since 1994. Renewed membership is defined as someone who prior to registering for 2021 had been registered as any membership type in any year since 1994. Ages are calculated as of December 31, 2021.

2020 VS. 2021 SINGLE-MEET OPEN WATER ATHLETE MEMBERSHIP

AGE	2020 FEMALE	2021 FEMALE	INC./DEC.	2020 MALE	2021 MALE	INC. /DEC.	2020 TOTAL F/M	2021 TOTAL F/M	INC. /DEC.
10	0	1	1	0	0	0	0	1	1
13	0	0	0	1	0	-1	1	0	-1
14	0	1	1	0	0	0	0	1	1
17	0	0	0	0	1	1	0	1	1
18	0	0	0	1	0	-1	1	0	-1
19 & OVER	16	12	-4	14	12	-2	30	24	-6
TOTAL	16	14	-2	16	13	-3	32	27	-5

2021 SINGLE-MEET OPEN WATER ATHLETE MEMBERS WITH A DISABILITY

Athletes are asked, but not mandated, to provide disability information on the registration form

			BLIND OR Visually impaired		DEAF OR Hard of Hearing		PHYSICAL DISABILITY		COGNITIVE DISABILITY		
LSC CODE	LSC NAME	FEMALE	MALE	FEMALE	MALE	FEMALE	MALE	FEMALE	MALE	ATHLETES	
TOTAL		0	0	0	0	0	0	0	0	0	

2021 SINGLE-MEET MEMBERSHIP – ETHNICITY

Athletes are asked, but not mandated, to provide ethnicity information on the registration form.

		AFRI Amer Or B	RICAN	AMER. II Alaska		ASI	AN	HISPAI Lat		NATIVE H Other F		WH	IITE	OTH	IER	MD	(ED	NO RES	PONSE
LSC Code	LSC NAME	FEMALE	MALE	FEMALE	MALE	FEMALE	MALE	FEMALE	MALE	FEMALE	MALE	FEMALE	MALE	FEMALE	MALE	FEMALE	MALE	FEMALE	MALE
CA	SOUTHERN	0	0	0	0	0	0	0	0	0	0	0	0	0	0	0	1	0	0
со	COLORADO	0	0	0	0	0	0	0	0	0	0	0	0	0	0	1	0	0	1
СТ	CONNECTICUT	0	0	0	0	0	0	0	0	0	0	1	2	0	0	0	0	1	0
MA	MIDDLE ATLANTIC	0	0	0	0	0	0	0	0	0	0	0	0	0	0	0	0	0	1
MN	MINNESOTA	0	0	0	0	0	0	0	0	0	0	0	0	0	0	0	0	1	0
NC	NORTH CAROLINA	0	0	0	0	0	0	0	0	0	0	1	1	0	0	0	0	1	0
sc	SOUTH CAROLINA	0	0	0	0	0	0	0	1	0	0	7	5	0	0	0	0	0	1
SD	SOUTH DAKOTA	0	0	0	0	0	0	0	0	0	0	0	0	0	0	0	0	1	0
TOTA	L	0	0	0	0	0	0	0	1	0	0	9	8	0	0	1	1	4	3
SEAS	F TOTAL Onal ETES (27)	0%	0%	0%	0%	0%	0%	0%	3.7%	0%	0%	33.3%	29.6%	0%	0%	3.7%	3.7%	14.8%	11.1%

NOTE: 25.9% of athletes did not respond to the ethnicity question on their registration form. Response to this question is not mandatory.



Year-Round Club Membership

All clubs join USA Swimming through their Local Swimming Committee (LSC), one of 59 local organizations responsible for administering USA Swimming activities in a defined geographical area. Within each LSC, a designated Registration/ Membership Chair is responsible for providing information and applications to all interested groups.


Year-round club membership is for a calendar year period (January- December). New club memberships processed on or after September 1 are valid through December 31 of the following year.

All USA Swimming registered year-round clubs have liability insurance coverage.

YEAR-ROUND CLUB MEMBERSHIP BY LSC – 2020 VS. 2021

LSC CODE	LSC NAME	2020	2021	INC./DEC.	LSC CODE	LSC NAME	2020	2021	INC./DEC.
AD	ADIRONDACK	30	23	-7	ΜV	MISSOURI VALLEY	45	46	1
AK	ALASKA	27	24	-3	MW	MIDWESTERN	32	31	-1
AM	ALLEGHENY MOUNTAIN	49	44	-5	NC	NORTH CAROLINA	84	78	-6
AR	ARKANSAS	16	16	0	ND	NORTH DAKOTA	14	14	0
AZ	ARIZONA	48	48	0	NE	NEW ENGLAND	99	84	-15
BD	BORDER	8	8	0	NI	NIAGARA	75	51	-24
CA	SOUTHERN CALIFORNIA	167	145	-22	NJ	NEW JERSEY	73	57	-16
СС	CENTRAL CALIFORNIA	14	13	-1	NM	NEW MEXICO	23	22	-1
СО	COLORADO	73	65	-8	NT	NORTH TEXAS	27	26	-1
СТ	CONNECTICUT	67	64	-3	ОН	ОНІО	69	61	-8
FG	FLORIDA GOLD COAST	60	55	-5	ОК	OKLAHOMA	18	17	-1
FL	FLORIDA	96	102	6	OR	OREGON	60	56	-4
GA	GEORGIA	60	57	-3	oz	OZARK	27	21	-6
GU	GULF	61	53	-8	PC	PACIFIC	115	102	-13
ні	HAWAIIAN	30	29	-1	PN	PACIFIC NORTHWEST	57	45	-12
IA	IOWA	34	33	-1	PV	POTOMAC VALLEY	50	44	-6
IE	INLAND EMPIRE	17	16	-1	SC	SOUTH CAROLINA	32	28	-4
IL	ILLINOIS	114	106	-8	SD	SOUTH DAKOTA	16	19	3
IN	INDIANA	112	110	-2	SE	SOUTHEASTERN	75	68	-7
КҮ	KENTUCKY	28	27	-1	SI	SAN DIEGO-IMPERIAL	32	27	-5
LA	LOUISIANA	27	26	-1	SN	SIERRA NEVADA	50	47	-3
LE	LAKE ERIE	42	39	-3	SR	SNAKE RIVER	11	10	-1
MA	MIDDLE ATLANTIC	143	122	-21	ST	SOUTH TEXAS	46	46	0
MD	MARYLAND	45	45	0	UT	UTAH	32	32	0
ME	MAINE	23	16	-7	VA	VIRGINIA	46	40	-6
MI	MICHIGAN	81	75	-6	WI	WISCONSIN	66	59	-7
MN	MINNESOTA	66	59	-7	WT	WEST TEXAS	7	8	1
MR	METROPOLITAN	88	74	-14	wv	WEST VIRGINIA	12	13	1
MS	MISSISSIPPI	12	11	-1	WY	WYOMING	23	22	-1
MT	MONTANA	16	15	-1	TOTAL		2,970	2,694	-276

Of the 2,694 year-round clubs registered in 2021, 42 are "organizations." Organizations are group members which conduct a program in swimming (schools, recreation districts, swim leagues, YMCA, AAU, zone of LSCs) which may also have USA Swimming member clubs within its program; other groups which are composed of persons joined together in support of swimming or some aspect of it (Rotary Club, Boy Scouts, athletic clubs, Chamber of Commerce, city government) or anyone who evidences an interest in the sport of swimming and wishes to support it. Organizations do not have athletes, coaches, or insurance coverage.



COUNT OF YEAR-ROUND CLUBS BY NUMBER OF YEAR-ROUND ATHLETE MEMBERS REGISTERED FOR 2021

NO. OF MEMBERS	NO. OF CLUBS	% OF TOTAL CLUBS	TOTAL MEMBERS	% OF TOTAL MEMBERS	AVG. NO. OF MEMBERS PER CLUB
1 TO 50	923	36.9%	21,658	7.8%	23
51 TO 100	634	25.3%	46,357	16.8%	73
101 TO 150	365	14.6%	44,858	16.2%	122
151 TO 200	186	7.4%	32,295	11.7%	173
201 TO 250	149	6.0%	33,185	12.0%	222
251 TO 500	202	8.1%	66,213	24.0%	327
501 TO 1000	39	1.6%	26,129	9.5%	669
1001 OR MORE	4	0.2%	5,517	2.0%	1,379
TOTAL	2,502		276,212		110

Seasonal Club Membership

At the option of the LSC, seasonal club membership may be offered for one or two periods of not more than 150 days per period. The seasonal membership program offers a competitive swimming program to clubs who have athletes that swim for only part of the year. They may compete in USA Swimming competitions below the Zone Championship level.

All clubs join USA Swimming through their Local Swimming Committee (LSC), one of 59 local organizations responsible for

SEASON 1 CLUB MEMBERSHIP BY LSC – 2020 VS. 2021

LSC CODE	LSC NAME	2020	2021	INC./DEC.
AD	ADIRONDACK	0	2	2
CA	SOUTHERN CALIFORNIA	1	2	1
со	COLORADO	10	20	10
FL	FLORIDA	3	11	8
GA	GEORGIA	13	10	-3
IA	IOWA	0	3	3
ME	MAINE	1	0	-1
MN	MINNESOTA	0	1	1
NM	NEW MEXICO	0	1	1
OR	OREGON	0	3	3
РС	PACIFIC	0	1	1
SE	SOUTHEASTERN	5	2	-3
SI	SAN DIEGO-IMPERIAL	1	0	-1
TOTAL		34	56	22

SEASON 2 CLUB MEMBERSHIP BY LSC – 2020 VS. 2021

LSC CODE	LSC NAME	2019	2020	INC./DEC.
BD	BORDER	0	1	1
со	COLORADO	1	1	0
GA	GEORGIA	8	9	1
LA	LOUISIANA	0	1	1
MV	MISSOURI VALLEY	14	17	3
ОН	ОНІО	2	1	-1
РС	PACIFIC	2	0	-2
PN	PACIFIC NORTHWEST	0	1	1
SD	SOUTH DAKOTA	1	3	2
TOTAL		28	34	6

administering USA Swimming activities in a defined geographical area. Within each LSC, a designated Registration/Membership Chair is responsible for providing information and applications to all interested groups.


All USA Swimming registered seasonal clubs have liability insurance coverage for the designated period of the membership.

Number of of LSCs with one seasonal club membership period only: 10

Number of LSCs with two seasonal club membership periods:

2

Number of LSCs with no seasonal club memberships: 47



Non-athlete Membership

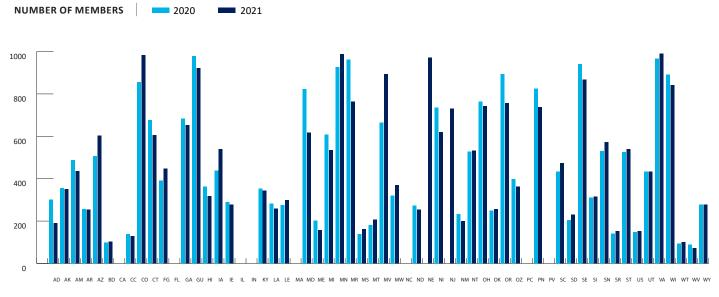
All non-athletes join USA Swimming through their Local Swimming Committee (LSC), one of 59 local organizations responsible for administering USA Swimming activities in a defined geographical area. Within each LSC, a designated Registration/Membership Chair is responsible for providing information and applications to all interested individuals.

Non-athlete membership is for a calendar year period (January- December). New non-athlete memberships processed on or after September 1 are valid through December 31 of the following year.

Non-athlete members are coaches, jr. coaches, officials, board members, parents and other individuals who do not swim. Nonathlete members can be designated as one or more registration types; coach/official, coach/official/other, and official/other.

All non-athlete membership categories provide liability and secondary accident medical insurance coverage. In addition, members receive complimentary issues of Splash (when in circulation), the official USA Swimming magazine.

NON-ATHLETE MEMBERSHIP BY LSC – 2020 VS. 2021



NON-ATHLETE MEMBERSHIP BY LSC – 2020 VS. 2021

LSC Code	LSC NAME	2020	2021	INC./DEC.	LSC Code	LSC NAME	2020	2021	INC./DEC.
AD	ADIRONDACK	301	189	-112	MW	MIDWESTERN	320	370	50
AK	ALASKA	356	350	-6	NC	NORTH CAROLINA	1,192	1,183	-9
AM	ALLEGHENY MOUNTAIN	487	435	-52	ND	NORTH DAKOTA	272	254	-18
AR	ARKANSAS	257	254	-3	NE	NEW ENGLAND	1,111	970	-141
AZ	ARIZONA	507	602	95	NI	NIAGARA	735	619	-116
BD	BORDER	97	103	6	NJ	NEW JERSEY	1,013	731	-282
CA	SOUTHERN CALIFORNIA	1,294	1,286	-8	NM	NEW MEXICO	232	200	-32
CC	CENTRAL CALIFORNIA	138	129	-9	NT	NORTH TEXAS	527	532	5
СО	COLORADO	855	983	128	ОН	ОНІО	763	742	-21
СТ	CONNECTICUT	677	605	-72	ОК	OKLAHOMA	248	257	9
FG	FLORIDA GOLD COAST	391	447	56	OR	OREGON	892	756	-136
FL	FLORIDA	1,075	1,158	83	OZ	OZ OZARK		362	-35
GA	GEORGIA	683	652	-31	PC	PC PACIFIC		1,443	81
GU	GULF	979	921	-58	PN	PN PACIFIC NORTHWEST		738	-86
ні	HAWAIIAN	361	317	-44	PV	PV POTOMAC VALLEY		1,037	-181
IA	IOWA	438	539	101	SC	SOUTH CAROLINA	432	473	41
IE	INLAND EMPIRE	289	277	-12	SD	SOUTH DAKOTA	203	230	27
IL	ILLINOIS	1,794	1,738	-56	SE	SOUTHEASTERN	941	868	-73
IN	INDIANA	1,431	1,498	67	SI	SAN DIEGO-IMPERIAL	311	315	4
КҮ	KENTUCKY	352	344	-8	SN	SIERRA NEVADA	530	572	42
LA	LOUISIANA	281	258	-23	SR	SNAKE RIVER	140	153	13
LE	LAKE ERIE	275	298	23	ST	SOUTH TEXAS	526	538	12
MA	MIDDLE ATLANTIC	1,394	1,242	-152	US	USA SWIMMING	147	151	4
MD	MARYLAND	822	617	-205	UT	UTAH	432	432	0
ME	MAINE	202	157	-45	VA	VIRGINIA	967	989	22
MI	MICHIGAN	608	534	-74	WI	WISCONSIN	891	841	-50
MN	MINNESOTA	926	987	61	WТ	WEST TEXAS	94	101	7
MR	METROPOLITAN	962	764	-198	WV	WV WEST VIRGINIA		71	-18
MS	MISSISSIPPI	138	161	23	WY	WYOMING	277	278	1
MT	MONTANA	181	206	25		·			
MV	MISSOURI VALLEY	663	893	230	TOTAL		36,300	35,150	-1,150

2021 COACHES & OFFICIALS (included in the non-athlete membership totals on page 46)

LSC Code	LSC NAME	PART-TIME Coach	FULL-TIME Coach	TOTAL Coach	OFFICIALS	LSC Code	LSC NAME	PART-TIME Coach	FULL-TIME Coach	TOTAL Coach	OFFICIALS
AD	ADIRONDACK	98	11	109	43	MW	MIDWESTERN	177	18	195	127
AK	ALASKA	95	25	120	188	NC	NORTH CAROLINA	366	209	575	495
AM	ALLEGHENY MOUNTAIN	179	49	228	108	ND	NORTH DAKOTA	96	5	101	109
AR	ARKANSAS	76	19	95	111	NE	NEW ENGLAND	379	125	504	445
AZ	ARIZONA	232	87	319	208	NI	NIAGARA	271	24	295	222
BD	BORDER	55	0	55	39	NJ	NEW JERSEY	325	49	374	344
CA	SOUTHERN CALIFORNIA	561	267	828	178	NM	NEW MEXICO	100	10	110	82
СС	CENTRAL CALIFORNIA	57	16	73	38	NT	NORTH TEXAS	140	94	234	211
со	COLORADO	306	136	442	427	он	оню	301	81	382	315
СТ	CONNECTICUT	209	79	288	287	ок	OKLAHOMA	113	17	130	84
FG	FLORIDA GOLD COAST	181	80	261	206	OR	OREGON	176	59	235	379
FL	FLORIDA	491	174	665	427	oz	OZARK	126	34	160	170
GA	GEORGIA	191	160	351	269	PC	PACIFIC	378	208	586	539
GU	GULF	261	150	411	334	PN	PACIFIC NORTHWEST	172	76	248	338
ні	HAWAIIAN	154	10	164	128	PV	POTOMAC VALLEY	411	108	519	484
IA	IOWA	237	40	277	194	sc	SOUTH CAROLINA	161	50	211	182
IE	INLAND EMPIRE	102	11	113	117	SD	SOUTH DAKOTA	69	12	81	118
IL	ILLINOIS	671	174	845	683	SE	SOUTHEASTERN	289	109	398	392
IN	INDIANA	666	56	722	561	SI	SAN DIEGO-IMPERIAL	110	54	164	99
KY	KENTUCKY	77	33	110	189	SN	SIERRA NEVADA	151	51	202	297
LA	LOUISIANA	112	37	149	113	SR	SNAKE RIVER	59	10	69	55
LE	LAKE ERIE	186	17	203	49	ST	SOUTH TEXAS	217	83	300	218
MA	MIDDLE ATLANTIC	552	123	675	474	US	USA SWIMMING	5	0	5	0
MD	MARYLAND	215	43	258	201	UT	UTAH	181	21	202	207
ME	MAINE	37	21	58	79	VA	VIRGINIA	295	117	412	435
MI	MICHIGAN	292	86	378	79	WI	WISCONSIN	333	81	414	327
MN	MINNESOTA	402	93	495	330	wт	WEST TEXAS	59	7	66	29
MR	METROPOLITAN	416	40	456	290	wv	WEST VIRGINIA	32	11	43	28
MS	MISSISSIPPI	54	11	65	73	WY	WYOMING	111	5	116	123
MT	MONTANA	65	11	76	94		·				40.00-
MV	MISSOURI VALLEY	318	36	354	456	TOTAL		13,151	3,823	16,974	13,827

BREAKDOWN, BY CATEGORY, OF NON-ATHLETE MEMBERS REGISTERED IN 2021

LIFE – FROM PRIOR YEARS	559
LIFE – NEW	29
INDIVIDUAL	34,562

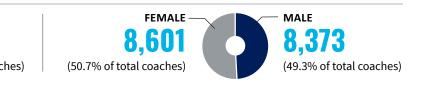
35,150

COACHES

FULL-TIME PART-TIME 3,823 13,151 (22.5% of total coaches) (77.5% of total coaches)

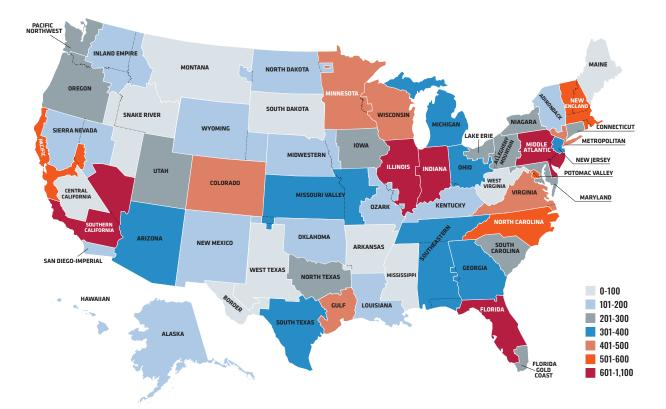
OFFICIALS



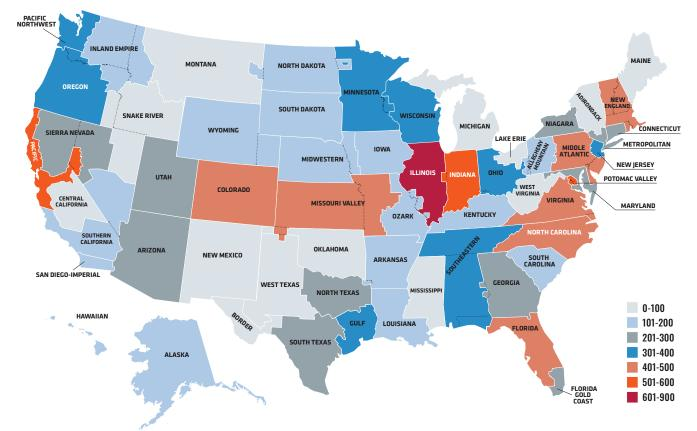


2021 NON-ATHLETE COACH MEMBERSHIP BY LSC

(included in the non-athlete membership totals on page 46)



2021 NON-ATHLETE OFFICIALS MEMBERSHIP BY LSC

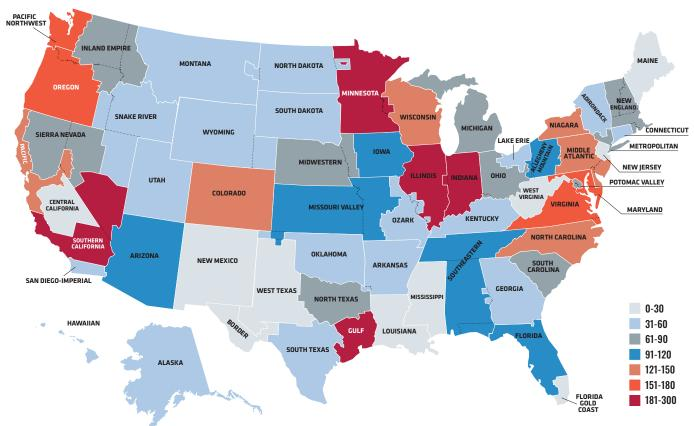


2021 NON-ATHLETE OTHER MEMBERSHIP BY LSC

(included in the non-athlete membership totals on page 46)

LSC CODE	LSC NAME	OTHER	LSC CODE	LSC NAME	OTHER	LSC CODE	LSC NAME	OTHER
AD	ADIRONDACK	43	LE	LAKE ERIE	50	OZ	OZARK	55
AK	ALASKA	107	MA	MIDDLE ATLANTIC	172	PC	PACIFIC	331
AM	ALLEGHENY MOUNTAIN	105	MD	MARYLAND	165	PN	PACIFIC NORTHWEST	161
AR	ARKANSAS	54	ME	MAINE	23	PV	POTOMAC VALLEY	50
AZ	ARIZONA	105	МІ	MICHIGAN	89	SC	SOUTH CAROLINA	92
BD	BORDER	14	MN	MINNESOTA	217	SD	SOUTH DAKOTA	49
CA	SOUTHERN CALIFORNIA	333	MR	METROPOLITAN	86	SE	SOUTHEASTERN	130
СС	CENTRAL CALIFORNIA	29	MS	MISSISSIPPI	31	SI	SAN DIEGO-IMPERIAL	70
СО	COLORADO	156	MT	MONTANA	61	SN	SIERRA NEVADA	90
СТ	CONNECTICUT	56	MV	MISSOURI VALLEY	127	SR	SNAKE RIVER	73
FG	FLORIDA GOLD COAST	23	MW	MIDWESTERN	77	ST	SOUTH TEXAS	46
FL	FLORIDA	107	NC	NORTH CAROLINA	164	US	USA SWIMMING	145
GA	GEORGIA	43	ND	NORTH DAKOTA	73	UT	UTAH	58
GU	GULF	261	NE	NEW ENGLAND	81	VA	VIRGINIA	169
ні	HAWAIIAN	50	NI	NIAGARA	126	WI	WISCONSIN	144
IA	IOWA	188	NJ	NEW JERSEY	31	WT	WEST TEXAS	7
IE	INLAND EMPIRE	77	NM	NEW MEXICO	35	wv	WEST VIRGINIA	7
IL	ILLINOIS	287	NT	NORTH TEXAS	95	WY	WYOMING	70
IN	INDIANA	293	ОН	оню	68			
КҮ	KENTUCKY	55	ОК	OKLAHOMA	58	TOTAL		6,162
LA	LOUISIANA	22	OR	OREGON	178			

2021 NON-ATHLETE OTHER MEMBERSHIP BY LSC



48 | USA SWIMMING 2021 MEMBERSHIP DEMOGRAPHICS REPORT

2021 NON-ATHLETE MEMBERSHIP – ETHNICITY

Non-athletes are asked, but not mandated, to provide ethnicity information on the registration form.

		AFRICAN American Or Black		AMER. II Alaska		ASI	ASIAN HISPANIC OR Latino			NATIVE H Other F	AW. AND Pac. Isl.	WHITE		OTHER		MIXED		NO RESPONSE	
LSC CODE	LSC NAME	FEMALE	MALE	FEMALE	MALE	FEMALE	MALE	FEMALE	MALE	FEMALE	MALE	FEMALE	MALE	FEMALE	MALE	FEMALE	MALE	FEMALE	MALE
AD	ADIRONDACK	1	0	0	0	0	0	2	0	1	1	94	76	0	0	2	0	8	3
AK	ALASKA	1	0	7	1	2	0	2	1	0	0	165	93	2	1	11	4	34	26
АМ	ALLEGHENY MOUNTAIN	2	3	0	0	5	4	1	1	1	0	228	165	1	1	4	4	7	6
AR	ARKANSAS	0	0	0	1	3	3	3	2	0	1	130	103	2	1	1	0	1	2
AZ	ARIZONA	2	5	2	0	6	16	8	10	0	4	223	226	4	0	12	14	28	42
BD	BORDER	0	0	0	0	0	1	5	7	0	0	2	11	0	0	1	1	39	36
CA	SOUTHERN CALIFORNIA CENTRAL	6	17	0	0	60	67	58	57	7	2	350	337	3	6	51	64	112	87
CC		1	0	0	0	5	2	2	5	0	0	17	28	0	1	3	1	44	20
со	COLORADO	2	3	0	0	9	9	12	9	0	1	315	279	0	1	18	13	194	118
CT FG	CONNECTICUT FLORIDA GOLD COAST	6	4	0	1	19 4	9	9 48	7 73	0	0	262 104	222 117	3	3 0	12	20 3	13 36	15 35
FL	FLORIDA	8	10	0	1	17	11	17	27	1	1	443	432	1	8	33	31	65	51
GA	GEORGIA	11	24	0	0	10	7	6	5	0	0	279	227	1	2	14	19	19	28
GU	GULF	13	16	2	3	22	37	20	29	1	1	323	364	4	2	24	35	12	13
ні	HAWAIIAN	1	1	0	0	53	35	3	2	9	21	90	65	1	0	18	13	4	1
IA	IOWA	3	1	0	1	5	3	2	2	0	0	278	197	1	0	10	8	13	14
IE	INLAND EMPIRE	0	1	1	1	3	2	3	1	0	1	140	95	1	1	5	6	13	3
IL	ILLINOIS	11	23	1	1	21	20	27	31	1	0	471	418	5	8	20	25	339	314
IN	INDIANA	2	7	0	0	5	2	1	3	0	0	322	419	1	1	9	13	424	288
КҮ	KENTUCKY	2	1	0	0	3	5	0	2	0	0	145	152	0	1	1	2	5	25
LA	LOUISIANA	4	5	0	0	4	4	4	2	0	0	113	108	0	2	0	2	7	3
LE	LAKE ERIE	0	1	1	0	1	0	0	0	0	0	42	64	1	0	1	2	90	93
МА	MIDDLE ATLANTIC	7	7	0	1	9	14	5	5	0	1	541	541	1	6	8	18	42	34
MD	MARYLAND	20	21	0	0	9	15	3	8	0	0	256	247	3	2	9	9	7	8
ME	MAINE	0	0	1	1	3	1	0	0	0	0	76	65	0	0	0	1	5	3
МІ	MICHIGAN	5	14	0	0	5	6	4	4	0	0	175	228	1	2	7	12	37	33
MN	MINNESOTA	2	1	0	0	15	14	4	4	1	1	522	371	1	2	10	11	15	13
MR	METROPOLITAN	14	19	0	1	19	21	13	27	2	2	211	231	4	1	15	15	81	88
MS	MISSISSIPPI	3	5	0	0	5	1	3	0	0	0	80	51	0	0	3	4	4	2
МТ	MONTANA	0	0	2	0	2	1	1	0	0	0	89	66	0	0	5	2	22	16
MV	MISSOURI VALLEY	2	1	3	1	5	4	5	8	1	0	275	258	1	2	12	6	181	128
MW	MIDWESTERN	0	1	0	0	2	0	4	2	0	0	195	146	0	0	7	4	3	4

Non-athletes are asked, but not mandated, to provide ethnicity information on the registration form.

				AMERICAN AMER. IND. AND		ASI	ASIAN		HISPANIC OR Latino		NATIVE HAW. AND Other Pac. Isl.		WHITE		IER	MIXED		NO RESPONSE	
LSC CODE	LSC NAME	FEMALE	MALE	FEMALE	MALE	FEMALE	MALE	FEMALE	MALE	FEMALE	MALE	FEMALE	MALE	FEMALE	MALE	FEMALE	MALE	FEMALE	MALE
NC	NORTH CAROLINA	13	15	0	2	19	21	7	9	1	0	525	483	4	4	16	10	26	26
ND	NORTH DAKOTA	0	0	0	0	0	0	0	0	0	0	156	86	0	0	2	0	6	4
NE	NEW ENGLAND	6	8	0	0	36	42	7	7	0	0	425	357	0	1	16	19	20	25
NI	NIAGARA	9	6	1	1	8	8	3	5	0	0	283	257	4	3	7	4	11	9
NJ	NEW JERSEY	10	9	1	0	39	64	6	14	1	3	217	283	1	6	8	12	26	30
NM	NEW MEXICO	1	0	0	1	6	2	6	12	0	1	73	66	0	1	5	7	11	8
NT	NORTH TEXAS	5	6	0	1	27	36	6	14	0	0	185	181	0	4	11	19	19	18
ОН	оню	0	3	0	1	1	4	0	2	0	0	146	205	0	0	0	3	192	184
ОК	OKLAHOMA	0	0	0	0	0	0	2	0	0	0	26	36	0	0	4	1	94	94
OR	OREGON	1	2	2	0	36	34	5	7	0	0	333	248	4	5	15	12	35	17
ΟZ	OZARK	2	1	0	1	3	4	2	2	0	0	134	166	0	0	4	4	21	17
PC	PACIFIC	2	8	0	1	111	169	20	23	6	4	419	446	4	9	63	51	53	53
PN	PACIFIC NORTHWEST	1	1	2	0	64	88	5	2	0	2	254	227	2	6	21	24	21	18
PV	POTOMAC VALLEY	26	21	0	1	38	40	6	13	0	0	262	303	2	7	21	13	132	151
SC	SOUTH CAROLINA	2	11	1	0	3	3	3	6	0	2	237	164	1	0	8	6	15	9
SD	SOUTH DAKOTA	0	0	0	1	0	0	1	0	0	0	87	57	0	0	2	2	57	22
SE	SOUTHEASTERN	9	8	2	0	3	6	4	7	1	2	389	391	2	3	7	10	13	11
SI	SAN DIEGO- IMPERIAL	0	1	1	0	17	16	9	12	1	2	98	107	0	2	17	16	11	5
SN	SIERRA NEVADA	1	4	1	1	18	23	11	11	2	1	189	149	1	3	21	23	57	56
SR	SNAKE RIVER	0	0	0	0	2	2	2	3	1	0	89	42	0	0	2	0	5	5
ST	SOUTH TEXAS	1	4	1	1	7	15	26	33	0	0	170	190	1	0	18	24	28	18
US	USA SWIMMING	1	2	0	0	0	3	2	0	0	0	22	28	0	1	0	1	46	44
UT	UTAH	0	0	0	0	8	2	4	1	1	1	220	156	0	1	2	6	16	14
VA	VIRGINIA	6	8	0	1	12	16	12	10	1	2	437	423	0	1	9	19	18	13
wi	WISCONSIN	1	1	0	0	4	6	5	6	0	0	331	297	0	1	6	8	120	55
WT	WEST TEXAS	0	0	0	1	1	0	7	6	0	0	27	43	0	1	3	6	1	4
wv	WEST VIRGINIA	0	0	0	0	0	0	0	0	0	0	27	31	0	0	0	0	6	7
WY	WYOMING	0	0	1	0	1	1	1	3	1	0	158	91	1	1	7	3	5	4
	TOTAL	230	321	33	28	795	926	437	542	42	58	12,875	11,915	70	114	623	665	2,969	2,473
NOM	% OF TOTAL N-ATHLETE (36,827)	.7%	.9%	.1%	.1%	2.3%	2.6%	1.2%	1.5%	.1%	.2%	36.7%	33.9%	.2%	.3%	1.8%	1.9%	8.5%	7.0%

NOTE: 15.5% of non-athletes did not respond to the ethnicity question on their registration form. Response to this question is not mandatory.

2021 NON-ATHLETE MEMBERSHIP – ETHNICITY

Allied Membership

Organizations that meet the following criteria may apply for allied membership in USA Swimming.

The organization must have:

- 1. a national swimming program;
- 2. closed national competition that provides for elite athlete development or production;
- 3. due process;
- 4. a rulebook; and
- 5. an officials training program.

Application for allied membership must be approved by USA

Swimming's Board of Directors and by the House of Delegates. Due to a recent restructuring of the Board, allied members do not have a seat on the board currently. Allied members are entitled to at least one (1) delegate to the House of Delegates. The Board of Directors recommends to the House of Delegates how many additional delegates they may have; the House must approve the additional delegates. The organization must pay \$50 for each additional delegate.

In 2021, there was one allied membership:

YMCA of the USA

Affiliate Membership

Organizations that have an interest in swimming may apply for affiliate membership in USA Swimming.

Application for affiliate membership must be approved by USA Swimming's Board of Directors and then by the House of Delegates. Dues for affiliate membership are \$100.00 annually and entitles each affiliate organization to at least one (1) delegate to the House of Delegates. The House of Delegates determines how many additional delegates they may have. The organization must pay \$50 for each additional delegate. In 2021, there were 6 affiliate memberships:

- Amateur Athletic Union of the U.S., Inc.
- American Swimming Coaches Association
- College Swimming Coaches Association of America, Inc.
- International Swimming Hall of Fame
- National Junior College Athletic Association
- U.S. Masters Swimming



